Proofs in Proposition Logic and Predicate Logic ¹

Pierre Castéran

Beijing, August 2009

 In this class, we introduce the reasoning techniques used in *Coq*, starting with a very reduced fragment of logic, *propositional intuitonistic logic*, then *first-order intuitonistic logic*. We shall present :

The logical formulas and the statements we want to prove,

◆□▶ ◆□▶ ◆三▶ ◆三▶ ○ ● ●

How to build proofs interactively.

-Propositions and Types

The Type Prop

In *Coq*, a predefined type, namely Prop, is inhabited by all logical propositions. For instance the true and false propositions are simply constants of type Prop :

Check True. True : Prop

Check False. False : Prop

Don't mistake the *proposition* True (resp. False) for the *boolean* true (resp. false), which belong to the bool *datatype*.

◆□▶ ◆□▶ ◆三▶ ◆三▶ ○ ● ●

-Propositions and Types

Since Prop is a type, it is easy to declare propositional variables, using *Coq's* declaration mechanism :

```
Section Propositional_Logic.
Variables P Q R T : Prop.
P is assumed<sup>2</sup>
Q is assumed ...
```

```
Check P.
P : Prop
```

²read "P is assumed to be a proposition"

-Propositions and Types

Propositional Formulas

One can build propositions by using the following rules :

- Each variable of type Prop is a proposition,
- The constants True and False are propositions,
- ▶ if *A* and *B* are propositions, so are :
 - $A \leftrightarrow B$ (logical equivalence) (in ASCII : $A \ll B$)

▲□▶ ▲□▶ ▲□▶ ▲□▶ ▲□ ● ● ●

- $A \rightarrow B$ (implication) (in ASCII : $A \rightarrow B$)
- $A \lor B$ (disjunction) (in ASCII : $A \setminus / B$)
- $A \land B$ (conjunction) (in ASCII : A / B)
- ► ~ A (negation)

Check ((P \rightarrow (Q \land P)) \rightarrow (Q \rightarrow P)). (P \rightarrow Q \land P) \rightarrow Q \rightarrow P : Prop -Sequents and Goals

The Sequent Notation

In *Coq*, a frequent activity consists in proving a proposition *A* under some set Γ of hypotheses (also called a *context*.) For instance, one would like to prove the formula $\mathbb{R} \to \mathbb{P}$ under the hypotheses $\mathbb{R} \to \mathbb{P} \lor \mathbb{Q}$ and $\sim (\mathbb{R} \land \mathbb{Q})$. A structure consisting of a finite set Γ of hypotheses and a conclusion *A* is called an (intuitonistic) *sequent*. Its usual notation is $\Gamma \vdash A$.

In our example, the sequent we consider is written :

$$\underbrace{R \rightarrow P \lor Q, \ \sim (R \land Q)}_{hypotheses} \vdash \underbrace{R \rightarrow P}_{conclusion}$$

◆□▶ ◆□▶ ◆三▶ ◆三▶ ◆□▶

Hypotheses and Goals

The *Coq* system helps the user to build *interactively* a proof of some sequent $\Gamma \vdash A$. We also say that one wants to *solve the goal* $\Gamma \vdash^2 A$.

In Coq a goal is shown as below : each hypothesis is given a distinct name, and the conclusion is displayed under a bar which separates it from the hypotheses :

 $H: R \to P \lor Q$ $H0: \sim (R \land Q)$ $R \to P$ Sequents and Goals

In the proof of some theorem, it is usual to have to prove several subgoals. In this case, *Coq* displays in full the first subgoal to solve, and an abbreviated view of the remaining subgoals.

▲□▶ ▲□▶ ▲□▶ ▲□▶ ▲□ ● ● ●

2 subgoals

P : Prop Q : Prop H : P ∨ Q H0 : P ====== Q ∨ P

subgoal 2 is: $Q \lor P$

-Sequents and Goals

Rules and Tactics

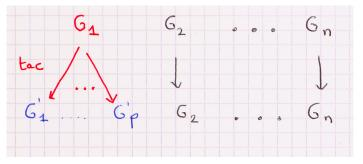
Let us consider some goal $\Gamma \vdash^2 A$. Solving this goal consists in building a *proof* of A under the hypotheses of Γ . Formally, such a proof is a term of type A, but we won't explore deeply this aspect (see the book for more details).

The structure of a proof both depends on the form of A and the contents of Γ . We will present now some basic rules for building proofs.

▲□▶ ▲□▶ ▲□▶ ▲□▶ ▲□ ● ● ●

-Sequents and Goals

Goal Directed Proofs



Tactic application can be slightly more complex in some situations (*e.g.* shared existential variables, see *Coq*'s documentation).

▲□▶ ▲□▶ ▲□▶ ▲□▶ ▲□ ● ● ●

-Sequents and Goals

More details

The basic tool for interactively solving a goal $G = \Gamma I^2 A$ is called a *tactic*, which is a command typed by the user.

In general, at each step of an interactive proof, a finite sequence of *subgoals* G_1, G_2, \ldots, G_n must be solved. An elementary step of an interactive proof has the following form : The user tries to apply a tactic to (by default) the first subgoal G_1 ,

- This application may fail, in which case the state of the proof doesn't change,
- or this application generates a finite sequence (possibly empty) of new subgoals, which replace the previous one.

When is an interactive proof finished?

The number of subgoals that remain to be solved decreases only when some tactic application generates 0 new subgoals. The interactive search of a proof is finished when there remain no subgoals to solve. The Qed command makes Coq do the following actions :

1. build a proof term from the history of tactic invocations,

▲□▶ ▲□▶ ▲□▶ ▲□▶ ▲□ ● ● ●

- 2. check whether this proof is correct,
- 3. register the proven theorem.

Introduction and Elimination Tactics

Let us consider again the goal below :

We colored in blue the main connective of the conclusion, and in red the main connective of each hypothesis.

To solve this goal, we can use an introduction tactic associated to the main connective of the conclusion, or an elimination tactic on some hypothesis.

-Minimal Propositional Logic

Minimal Propositional Logic

Minimal propositional logic is a very simple fragment of mathematical logic :

- ► Formulas are built only with propositional variables and the implication connective →.
- There are only three simple inference rules.

It is a good framework for learning basic concepts on tactics in *Coq.*

- Minimal Propositional Logic

The rule of assumption

The following rule builds a proof of any sequent $\Gamma \vdash A$, whenever the conclusion A is already assumed in Γ .

 $\frac{A \in \Gamma}{\Gamma \vdash A} \text{ assumption}$

In an interactive proof with *Coq*, the tactic assumption solves any goal $\Gamma \stackrel{P}{\vdash} A$, where the context Γ contains an hypothesis assuming *A*.

◆□▶ ◆□▶ ◆三▶ ◆三▶ ○ ● ●

-Minimal Propositional Logic

Elimination rule for the implication (modus ponens)

$$\frac{\overline{\Gamma \vdash B \to A} \quad \overline{\Gamma \vdash B}}{\Gamma \vdash A} mp$$

Applying several times the *mp* rule, we get the following derived rule :

$$\frac{\overline{\Gamma \vdash A_1 \to A_2 \to \ldots \to A_n \to A}}{\Gamma \vdash A_1} \quad \overline{\Gamma \vdash A_2} \quad \ldots \quad \overline{\Gamma \vdash A_n}}$$

$$\frac{\Gamma \vdash A_1}{\Gamma \vdash A_2} \quad \ldots \quad \overline{\Gamma \vdash A_n}$$

Let us consider a goal of the form $\Gamma \vdash^2 A$. If $H : A_1 \rightarrow A_2 \rightarrow ... A_n \rightarrow A$ is an hypothesis of Γ or an already proven theorem, then the tactic apply H generates n new subgoals, $\Gamma \vdash^2 A_1, ..., \Gamma \vdash^2 A_n$.

-Minimal Propositional Logic

Introduction rule for the implication

$$\frac{\overline{\Gamma, A \vdash B}}{\Gamma \vdash A \rightarrow B} imp_i$$

Let us consider a goal $\Gamma \stackrel{P}{\vdash} A \rightarrow B$. The tactic intro H (where H is not the name of an hypothesis in Γ) transforms this goal into $\Gamma, H : A \stackrel{P}{\vdash} B$. The multiple introduction tactic intros H1 H2 ...Hn is a shortand for intro H1; intro H2; ...; intro Hn. - Minimal Propositional Logic

A simple example

The following proof tree represents a proof of the sequent $\vdash (P \rightarrow Q \rightarrow R) \rightarrow (P \rightarrow Q) \rightarrow (P \rightarrow R)$. The leaves of this tree are instances of rule assumption. For simplicity's sake, we use Γ as an abbreviation of the context $P \rightarrow Q \rightarrow R$, $P \rightarrow Q$.

$$\begin{array}{c|c} \overline{\Gamma, P \vdash P \rightarrow Q \rightarrow R} & \overline{\Gamma, P \vdash P} & mp & \overline{\overline{\Gamma, P \vdash Q}} & \overline{\Gamma, P \vdash P} \\ \hline \hline \Gamma, P \vdash Q \rightarrow R & \overline{\Gamma, P \vdash R} & mp \\ \hline \hline \hline \hline \Gamma \vdash P \rightarrow R & imp_i \\ \hline \hline \hline \hline \hline P \rightarrow Q \rightarrow R \vdash (P \rightarrow Q) \rightarrow (P \rightarrow R) & imp_i \\ \hline \hline \vdash (P \rightarrow Q \rightarrow R) \rightarrow (P \rightarrow Q) \rightarrow (P \rightarrow R) & imp_i \\ \end{array}$$

◆□▶ ◆□▶ ◆三▶ ◆三▶ ◆□▶

- Minimal Propositional Logic

The same proof using tactics

```
Section Propositional_Logic.
Variables P Q R : Prop.
```

```
Lemma imp_dist : (P \rightarrow (Q \rightarrow R)) \rightarrow (P \rightarrow Q) \rightarrow P \rightarrow R.
Proof.
```

◆□▶ ◆□▶ ◆三▶ ◆三▶ ○ ● ●

1 subgoal

P : Prop Q : Prop R : Prop

 $(P \rightarrow Q \rightarrow R) \rightarrow (P \rightarrow Q) \rightarrow P \rightarrow R$ intros H HO p.

Minimal Propositional Logic

apply H.

- Minimal Propositional Logic

Q assumption.

Minimal Propositional Logic

1 subgoal: P: Prop Q: PropR: PropT : Prop $H: P \rightarrow Q \rightarrow R$ $H0: P \rightarrow Q$ p: PQ apply HO; assumption.

・ロト・日本・山田・山田・山田・

-Minimal Propositional Logic

Proof completed Qed. imp_dist is defined Check imp_dist. imp_dist : $(P \rightarrow Q \rightarrow R) \rightarrow (P \rightarrow Q) \rightarrow P \rightarrow R$ Print imp_dist. imp_dist = fun $(H : P \rightarrow Q \rightarrow R) (H0 : P \rightarrow Q) (H1 : P) \Rightarrow H H1 (H0 H1)$: $(P \rightarrow Q \rightarrow R) \rightarrow (P \rightarrow Q) \rightarrow P \rightarrow R$

We notice that the internal representation of the proof we have just built is a term whose type is the theorem statement.

Minimal Propositional Logic

It is possible, but not usual, to build directly proof terms, considering that a proof of $A \rightarrow B$ is just a function which maps any proof of A to a proof of B.

Check fun $p:P \Rightarrow p$. fun $p:P \Rightarrow p$ $: P \rightarrow P$

Check fun (H : P \rightarrow Q \rightarrow R)(q: Q)(p:P) \Rightarrow H p q. fun (H : P \rightarrow Q \rightarrow R) (q : Q) (p : P) \Rightarrow H p q : (P \rightarrow Q \rightarrow R) \rightarrow Q \rightarrow P \rightarrow R

Check fun (p:P)(H: P \rightarrow False) \Rightarrow H p. fun (p : P) (H : P \rightarrow False) \Rightarrow H p : P \rightarrow (P \rightarrow False) \rightarrow False

- Minimal Propositional Logic

Using the section mechanism

Another way to prove an implication $A \rightarrow B$ is to prove B inside a section which contains a hypothesis assuming A, if the proof of B uses truely the hypothesis assuming A. This scheme generalizes to any number of hypotheses A_1, \ldots, A_n .

```
Section Imp_trans.
Hypothesis H : P \rightarrow Q.
Hypothesis HO : Q \rightarrow R.
```

```
Lemma imp_trans: P \rightarrow R.
(* Proof skipped, uses H and HO *)
```

```
End Imp_trans.
Check imp_trans.
imp_trans : (P \rightarrow Q) \rightarrow (Q \rightarrow R) \rightarrow P \rightarrow R
```

- Propositional Intuitionistic Logic

Propositional Intuitionistic Logic

We will now add to Minimal Propositional Logic introduction and elimination rules and tactics for the constants True and False, and the connectives and (\land) , or (\lor) , iff (\leftrightarrow) and not (\sim) .

- Propositional Intuitionistic Logic

Introduction rule for True

In any context Γ the proposition True is immediately provable (thanks to a predeclared constant I :True). Practically, any goal $\Gamma \stackrel{P}{\vdash}$ True can be solved by the *tactic* trivial :

◆□▶ ◆□▶ ◆三▶ ◆三▶ ○ ● ●

 $H: R \to P \lor Q$ $H0: \sim (R \land Q)$

True trivial.

There is no useful elimination rule for True.

- Propositional Intuitionistic Logic

Falsity

The elimination rule for the constant False implements the so-called *principle of explosion*, according to which "any proposition follows from a contradiction".

$$\frac{\Gamma \vdash \text{False}}{\Gamma \vdash A} \text{ False}_{-e}$$

There is an elimination tactic for False : Let us consider a goal of the form $\Gamma \stackrel{?}{\vdash} A$, and an hypothesis H :False. Then the tactic destruct H solves this goal immediately.

In order to avoid to prove contradictions, there is no introduction rule nor introduction tactic for False.

-Propositional Intuitionistic Logic

Introduction rule and tactic for conjunction

A proof of a sequent $\Gamma \vdash A \land B$ is composed of a proof of $\Gamma \vdash A$ and a proof of $\Gamma \vdash B$.

$$\frac{\dots}{\Gamma \vdash A} \quad \frac{\dots}{\Gamma \vdash B} \text{ conj}$$

$$\frac{\Gamma \vdash A \land B}{\Gamma \vdash A \land B}$$

Coq's tactic split, splits a goal $\Gamma \stackrel{?}{\vdash} A \land B$ into two *subgoals* $\Gamma \stackrel{?}{\vdash} A$ and $\Gamma \stackrel{?}{\vdash} B$.

- Propositional Intuitionistic Logic

Conjunction elimination

Rule :

$$\frac{\overline{\Gamma \vdash A \land B} \quad \overline{\Gamma, A, B \vdash C}}{\Gamma \vdash C} \text{ and }_{e}$$

Associated tactic :

Let us consider a goal $\Gamma \stackrel{?}{\vdash} C$, and $H : A \land B$. Then the tactic destruct H as [H1 H2] generates the new goal

Γ, *H*1 : *A*, *H*2 : *B* ⊢[?] *C*

Propositional Intuitionistic Logic

Example

```
Lemma and_comm : P \land Q \rightarrow Q \land P.

Proof.

intro H.

1 subgoal

P : Prop

Q : Prop

H : P \land Q
```

◆□▶ ◆□▶ ◆三▶ ◆三▶ ○ ● ●

 $Q \wedge P$

Propositional Intuitionistic Logic

destruct H as [H1 H2]. 1 subgoal

◆□▶ ◆□▶ ◆三▶ ◆三▶ 三三 のへぐ

P : Prop Q : Prop H1 : P H2 : Q

 $Q \wedge P$

Propositional Intuitionistic Logic

split. 2 subgoals P: Prop Q: PropH1 : P H2:QQ subgoal 2 is:

◆□▶ ◆□▶ ◆ □▶ ◆ □▶ ○ □ ○ のへぐ

Ρ

. . .

- Propositional Intuitionistic Logic

Introduction rules and tactics for disjunction

There are two introduction rules for \lor :

$$\frac{\overrightarrow{\Gamma \vdash A}}{\Gamma \vdash A \lor B} \text{ or}_{intro_I}$$

$$\frac{\overline{\Gamma \vdash B}}{\Gamma \vdash A \lor B} \text{ or}_intro_r$$

The tactic left is associated to *or_intro_l*, and the tactic right to *or_intro_r*.

◆□▶ ◆□▶ ◆三▶ ◆三▶ ○ ◆○◆

- Propositional Intuitionistic Logic

Elimination rule and tactic for disjunction

$$\frac{\overline{\Gamma \vdash A \lor B} \quad \overline{\Gamma, A \vdash C} \quad \overline{\Gamma, B \vdash C}}{\Gamma \vdash C} \text{ or}_{-e}$$

Let us consider a goal $\Gamma \stackrel{P}{\vdash} C$, and $H : A \lor B$. Then the tactic destruct H as [H1 | H2] generates two new subgoals :

Г, *H*1 : *A* **⊢**² *C* Г, *H*2 : *B* **⊢**² *C*

This tactic implements the proof by cases paradigm.

-Propositional Intuitionistic Logic

A combination of left, right and destruct

Consider the following goal :

We have to choose between an introduction tactic on the conclusion Q \lor P, or an elimination tactic on the hypothesis H.

- Propositional Intuitionistic Logic

If we start with an introduction tactic, we have to choose between left and right. Let us use left for instance :

This is clearly a dead end. Let us come back to the previous step (with command Undo).

▲□▶ ▲□▶ ▲□▶ ▲□▶ □ ○ ○ ○

Propositional Intuitionistic Logic

```
destruct H as [H0 | H0].
two subgoals
```

P : Prop Q : Prop H : P ∨ Q H0 : P

 $Q \lor P$

subgoal 2 is : Q ∨ P right;assumption. left;assumption. Qed.

◆□▶ ◆□▶ ◆三▶ ◆三▶ ○ ● ●

- Propositional Intuitionistic Logic

Negation

In *Coq*, the negation of a proposition *A* is represented with the help of a constant not, where not *A* (also written $\sim A$) is defined as the implication $A \rightarrow False$.

The tactic unfold not allows to expand the constant not in a goal, but is seldom used.

The introduction tactic for $\sim A$ is the introduction tactic for $A \rightarrow False$, *i.e.* intro H where H is a fresh name. This tactic pushes the hypothesis H : A into the context and leaves False as the proposition to prove.

◆□▶ ◆□▶ ◆三▶ ◆三▶ ○ ● ●

-Propositional Intuitionistic Logic

Elimination tactic for the negation

The elimination tactic for negation implements some kind of reasoning by contradiction (absurd). Let us consider a goal Γ , $H : \sim B \vdash^2 A$. Then the tactic destruct H generates a new subgoal $\Gamma \vdash^2 B$. Justification (by a derived rule) :

$$\frac{\overline{\Gamma \vdash B}}{\overline{\Gamma, H} : \sim B \vdash B} \quad \frac{\overline{\Gamma, H} : \sim B \vdash \sim B}{\overline{\Gamma, H} : \sim B \vdash B \rightarrow False}$$
$$\frac{\overline{\Gamma, H} : \sim B \vdash False}{\overline{\Gamma, H} : \sim B \vdash A}$$

- Propositional Intuitionistic Logic

Logical equivalence

Let *A* and *B* be two propositions. Then the formula $A \leftrightarrow B$ (read "*A* iff *B*") is defined as the conjunction $(A \rightarrow B) \land (A \rightarrow B)$. The introduction tactic for \leftrightarrow is split, which associates to any goal $\Gamma \vdash^2 A \leftrightarrow B$ tho subgoals $\Gamma \vdash^2 A \rightarrow B$ and $\Gamma \vdash^2 B \rightarrow A$.

The elimination tactic for \leftrightarrow is destruct H as [H1 H2] where H is an hypothesis of type $A \leftrightarrow B$ and H1 and H2 are "fresh" names. This tactic adds to the current context the hypotheses H1 : A \rightarrow B and H2 : B \rightarrow A.

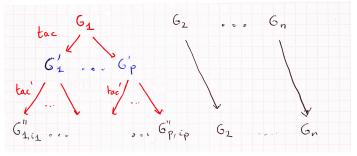
- More on tactics

Simple tactic composition

Let tac and tac' be two tactics.

The tactic *tac*;*tac*' applies tac' to each subgoal generated by the application of tac to the first subgoal.

◆□ → ◆◎ → ◆○ → ◆○ → ○□



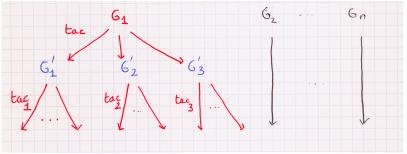
-More on tactics

```
Lemma and_comm' : P \land Q \rightarrow Q \land P.
Proof.
 intro H;destruct H as [H1 H2].
H1:P
H2:Q
Q \wedge P
 split; assumption.
(* assumption has been applied to each one of the
  two subgoals generated by split *)
Qed.
```

◆□▶ ◆□▶ ◆三▶ ◆三▶ ○ ◆○◆

Another composition operator

The tactic composition tac; [tac1|tac2|...] is a generalization of the simple composition operator, in situations where the same tactic cannot be applied to each generated new subgoal.



(日) (四) (日) (日) (日)

The assert tactic (forward chaining)

Let us consider some goal $\Gamma \vdash^2 A$, and *B* be some proposition. The tactic assert (H :*B*), generates two subgoals :

- 1. Г<u>⊢́</u>В
- 2. Γ, *H* : *B* ⊢² *A*

This tactic can be useful for avoiding proof duplication inside some interactive proof. Notice that the scope of the declaration H : B is limited to the second subgoal. If a proof of B is needed elsewhere, it would be better to prove a lemma stating B. Remark : Sometimes the overuse of assert may lead to verbose developments (remember that the user has to type the statement

B !)

-More on tactics

```
Section assert.

Hypotheses (H : P \rightarrow Q)

(H0 : Q \rightarrow R)

(H1 : (P \rightarrow R) \rightarrow T \rightarrow Q)

(H2 : (P \rightarrow R) \rightarrow T).

Lemma L8 : Q.

(* A direct backward proof would need to prove twice

the proposition (P \rightarrow R) *)
```

◆□▶ ◆□▶ ◆三▶ ◆三▶ ○ ● ●

The tactic assert (PR : $P \rightarrow R$) generates two subgoals :

-More on tactics

2 subgoals

Q

intro p; apply H0; apply H; assumption.

▲ロ ▶ ▲周 ▶ ▲ ヨ ▶ ▲ ヨ ▶ ● の Q @

More on tactics

$$\begin{array}{l} H: P \rightarrow Q \\ H0: Q \rightarrow R \\ H1: (P \rightarrow R) \rightarrow T \rightarrow Q \\ H2: (P \rightarrow R) \rightarrow T \\ PR: P \rightarrow R \\ \hline Q \\ apply H1; [assumption | apply H2; assumption]. \\ Qed. \end{array}$$

(ロ)、(型)、(E)、(E)、 E、 の(の)

-More on tactics

A more clever use of destruct

The tactic destruct H works also when H is an hypothesis (or axiom , or already proven theorem), of type $A_1 \rightarrow A_2 \dots \rightarrow A_n \rightarrow A$ where the main connective of A is \lor , \land , \sim , \leftrightarrow or False. In this case, new subgoals of the form $\Gamma \stackrel{l^2}{=} A_i$ are also generated (in addition to the behaviour we have already seen).

In fact, this use of destruct H replaces a composition of calls to assert, applications, and destruct. Notice the use of H as a function that receives as arguments proofs of A_1, A_2, \ldots, A_n .

```
assert (H1:A1);[auto |
      assert(H2:A2);[auto]
```

```
...
assert (Hn:An);[auto |
destruct (H H1 H2 ... Hn)]]]
```

-More on tactics

```
Section Ex5.
Hypothesis H : T \rightarrow R \rightarrow P \lor Q.
Hypothesis H0 : \sim (R \land Q).
Hypothesis H1 : T.
Lemma L5 : R \rightarrow P.
Proof.
intro r.
```

Destructuring H will produce four subgoals :

- prove T
- prove R
- assuming P, prove P,
- assuming Q, prove P.

- More on tactics

```
(* Let us try to apply assumption
   to each of these four subgoals *)
destruct H as [H2 | H2] ;try assumption.
1 subgoal
```

▲ロ ▶ ▲周 ▶ ▲ ヨ ▶ ▲ ヨ ▶ ● の Q @

Qed.

An automatic tactic for intuitionistic propositional logic

The tactic tauto solves goals which are instances of intuitionnistic propositional tautologies.

tauto.

Qed.

The tactic tauto doesn't solve goals that are only provable in classical propositional logic (*i.e.* intuitionnistic + the rule of excluded middle $\vdash A \lor \sim A$). Here are some examples :

$$\begin{array}{l} P \ \lor \ \sim \ P \\ (P \ \rightarrow \ Q) \ \leftrightarrow \ (\sim \ P \ \lor \ Q) \\ \sim (P \ \land \ Q) \ \leftrightarrow \ \sim \ P \ \lor \ \sim \ Q \\ ((P \rightarrow \ Q) \ \rightarrow \ P) \ \rightarrow \ P \ (Peirce's \ formula) \end{array}$$

-First Order Intuitionistic Logic

Formulas of First-Order Logic : 1

- Terms : we can build terms according to the declarations of constants and variables, using Coq's typing rules.
- ▶ Predicates : a *Predicate* is just any function of type A₁→A₂...A_n→Prop where A_i : Set for each *i*. Predicates are declared as any other function symbol.
- Atomic propositions : let P : A₁→A₂...A_n→Prop and t_i : A_i (i = 1...n). Then the term f t₁ t₂ ... t_n of sort Prop is an atomic proposition.

If t_1 and t_2 are terms of the same type, then $t_1 = t_2$ is an atomic proposition.

◆□▶ ◆□▶ ◆三▶ ◆三▶ ○ ● ●

First Order Intuitionistic Logic

```
First Order formulas : 2
```

According to the declarations of the current context :

- Any atomic formula is a formula,
- True and False are formulas,
- ▶ If *F* and *G* are formulas, then $F \leftrightarrow G$, $F \rightarrow G$, $F \wedge G$, $F \vee G$ and $\sim F$ are formulas,
- It x be a variable, then ∀x:A, F and ∃x : A, F are formulas. x is said to be **bound** in F.

ASCII notation : The symbol \forall is typed forall and \exists is typed exists.

◆□▶ ◆□▶ ◆三▶ ◆三▶ ○ ● ●

First Order Intuitionistic Logic

Examples

```
Section First Order.
Variable A : Type.
Variable R : A \rightarrow A \rightarrow Prop.
Variable f : A \rightarrow A.
Variable a : A.
Check f (f a).
(f (f a)) : A
Check R a (f (f a)).
R a (f (f a)): Prop
Check forall x : A, R a x \rightarrow R a (f (f (f x))).
forall x :A, R a x \rightarrow R a (f (f (f x))) : Prop.
```

◆□▶ ◆□▶ ◆臣▶ ◆臣▶ ○臣 - のへで

-First Order Intuitionistic Logic

Introduction rule for the universal quantifier

$$\frac{\Gamma, x : A \vdash F}{\Gamma \vdash \forall x : A, F} \times \text{ not bound } in \Gamma$$

◆□▶ ◆□▶ ◆三▶ ◆三▶ ○ ◆○◆

The tactic associated with this rule is the same as for the introduction of implication : intro x.

. . .

It is very usual to use intros on nested universal quantifications and implications :

▲ロ ▶ ▲周 ▶ ▲ ヨ ▶ ▲ ヨ ▶ ● の Q @

forall x :A, $P x \rightarrow$ forall y: A, $R x y \rightarrow R x (f (f (f y)))$.

```
intros x Hx y Hy.
...
x: A
Hx: P x
y: A
H: R x y
```

 $R \times (f(f(fy)))$

First Order Intuitionistic Logic

Elimination rule for the universal quantifier

$$\frac{t:A}{\Gamma \vdash \forall \mathbf{x}:\mathbf{A}, \mathbf{F}} \forall_e$$
$$\frac{F \vdash \forall \mathbf{x}:\mathbf{A}, \mathbf{F}}{\Gamma \vdash F\{x/t\}} \forall_e$$

The associated tactic is apply H, where H has type $\forall x:A, F$. This tactic is generalized to the case of nested implications and universal quantifications, like, for instance :

H : \forall x:A, P x \rightarrow \forall y:A, R x y \rightarrow R x (f y)

On a goal like R a (f (f a)), the tactic apply H will generate two subgoals : P a and R a (f a).

・ロト・西ト・山田・山田・山口・

First Order Intuitionistic Logic

A Small Example

```
Hypothesis Hf : forall x y:A, R x y \rightarrow R x (f y).
Hypothesis R_refl : forall x:A, R x x.
```

◆□▶ ◆□▶ ◆三▶ ◆三▶ ○ ● ●

```
Lemma Lf : forall x :A, R x (f (f (f x))).
Proof.
```

```
intro x; apply Hf.
```

1 subgoal

```
Hf : forall x y : A, R x y \rightarrow R x (f y)R\_refl : forall x : A, R x xx : A
```

 $R \times (f(f x))$

First Order Intuitionistic Logic

Helping apply

Let us use the following theorems from the library Arith :

 It_nSn : forall n : nat, n < S n

lt_trans : forall n m p : nat, n < m \rightarrow m \rightarrow n < p

Lemma lt_n_SSn : forall i:nat, i < S (S i). Proof.

intro i;apply lt_trans.

Error: Unable to find an instance for the variable m.

intro i; apply lt_trans with (S i); apply lt_n_Sn.

Another possibility : use eapply (see the documentation).

First Order Intuitionistic Logic

Introduction rule for the existential quantifier

$$\frac{\Gamma \vdash F\{x/t\} \quad t:A}{\Gamma \vdash \exists x: A, F} \exists_i$$

▲ロ ▶ ▲周 ▶ ▲ ヨ ▶ ▲ ヨ ▶ ● の Q @

The associated tactic is exists *t*.

exists p, 3 < p.

exists 4.

3 < 4

First Order Intuitionistic Logic

Elimination rule for the existential quantifier

$$\frac{\overline{\Gamma, x : A, Hx : F \vdash G} \quad \Gamma \vdash \exists x : A, F}{\Gamma \vdash G} x \text{ not bound in } \Gamma$$

The associated tactic is destruct H as [x Hx], where H : $\exists x : A, F$ w.r.t. Γ .

H: exists n:nat, forall p: nat, p < n

False destruct H as [n Hn]. n : nat Hn : forall p : nat, p < n

False

First Order Intuitionistic Logic

Rules and tactics for the equality

Introduction rule.

▲ロ ▶ ▲周 ▶ ▲ ヨ ▶ ▲ ヨ ▶ ● の Q @

Associated tactics : reflexivity, trivial, auto.

```
Lemma L36 : 9 * 4 = 3 * 12.
Proof.
reflexivity.
Qed.
```

First Order Intuitionistic Logic

Elimination tactics for the equality

$$\frac{\Gamma, e : a = b \vdash A[a]}{\Gamma, e : a = b \vdash A[b]}$$

The associated tactic is rewrite $\rightarrow e$.

$$\frac{\Gamma, e : a = b \vdash A[b]}{\Gamma, e : a = b \vdash A[a]}$$

◆□▶ ◆□▶ ◆三▶ ◆三▶ ○ ● ●

The associated tactic is rewrite \leftarrow e. See also : tactics symmetry, transitivity, replace, etc.

First Order Intuitionistic Logic

Example

```
Lemma eq_trans_on_A :
  forall x y z:A, x = y \rightarrow y = z \rightarrow x = z.
Proof.
 intros x y z e.
  . . .
 e: x = y
  y = z \rightarrow x = z
 rewrite \rightarrow e.
 e: x = y
  y = z \rightarrow y = z
```

◆□▶ ◆□▶ ◆□▶ ◆□▶ □ - つへ⊙

First Order Intuitionistic Logic

Autres tactiques pour l'égalité

- **•** symmetry transforme un but $t_1 = t_2$ en $t_2 = t_1$
- transitivity t_3 transforme un but $t_1 = t_3$ en les deux sous-buts $t_2 = t_3$ et $t_3 = t_2$

▲ロ ▶ ▲周 ▶ ▲ ヨ ▶ ▲ ヨ ▶ ● の Q @

Voir aussi replace, subst, etc.

First Order Intuitionistic Logic

```
Utilisation de l'application
```

```
Require Import Omega.
Lemma L : forall n:nat, n < 2 → n = 0 ∨ n = 1.
Proof.
intros;omega.
Qed.
Lemma L2 : forall i:nat, i < 2 → i*i = i.
Proof.
intros i H; destruct (L _ H); subst i; trivial.
Qed.
```

◆□▶ ◆□▶ ◆三▶ ◆三▶ ○○○