# Performance and Scalability of the NAS Parallel Benchmarks in Java

Michael Frumkin, Matthew Schultz Haoqiang Jin, Jerry Yan NASA Advanced Supercomputing Division NASA Ames Research Center

{frumkin,hjin,yan}@nas.nasa.gov





## **The Problem**

- Evaluate Java for use in CFD applications
- Evaluate platforms for CFD-in-Java
- Understand FORTRAN -> Java translation



## **The NAS Parallel Benchmarks**

<ul> <li>Block Tridiagonal (BT)</li> <li>Scalar Pentadiagonal (SP)</li> <li>LU Decomposition (LU)</li> </ul>	Simulated applications
<ul> <li>3-dimensional FFT (FT)</li> <li>Conjugate Gradient (CG)</li> <li>V-cycle multigrid (MG)</li> <li>Integer Sort (IS)</li> <li>Embarrassingly Parallel (EP)</li> </ul>	Kernel benchmarks

#### Classes: S,W,A-D (grid sizes: 12-1024)



# **Applications of the NPB**

- Evaluation of the hardware for CFD codes
- Evaluation of the compilers and tools
- Demonstration of the programming paradigms (MPI, OpenMP, HPF, Java,...)
- Building blocks for the NAS Grid Benchmarks

FORTRAN, OpenMP, HPF, and Java versions are available from www.nas.nasa.gov/Research



## **NPB in Java on 5 architectures**

- BT, SP, LU, FT, MG, CG, IS
- Performance results on:
  - IBM p690 (POWER 4) 32 procs
  - SGI Origin (2000-3000) 32 procs
  - SUN Enterprise 10000 16 procs
  - Intel P4 (Linux) 2 procs
  - Apple Xserv (OS X) 2 procs



## **FORTRAN** $\rightarrow$ Java translation

- Literal translation
- Array linearization
- Semiautomatic (using regular expressions)
- Multithreading:
  - in outermost loops in the nests
  - pipelines in LU



## **Baseline for the translation**

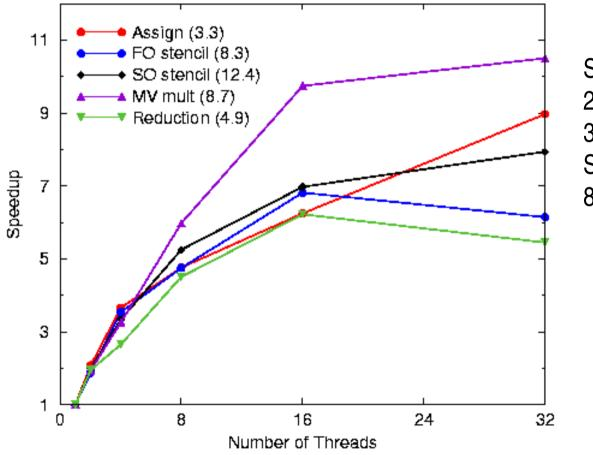
 Basic CFD array operations set baseline for the efficiency of the translated code

- Assignment
- First and second order stencil
- Matrix vector multiplication
- Reduction sum



## **Performance of the basic CFD operations**

#### **Basic Array Operations**



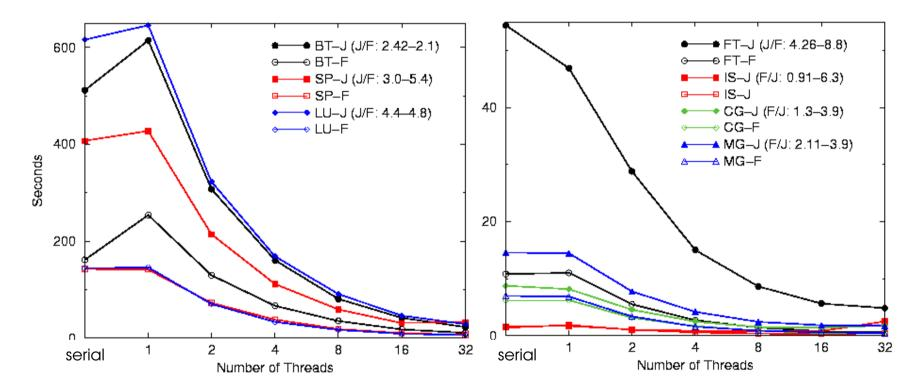
SGI Origin 2000 250 MHz 32 proc, 8 GB SGI Java 1.1.8 81x81x100 mesh



### IBM p690 (1.3 GHz, 32 procs, 32 GB), Java 1.3.0

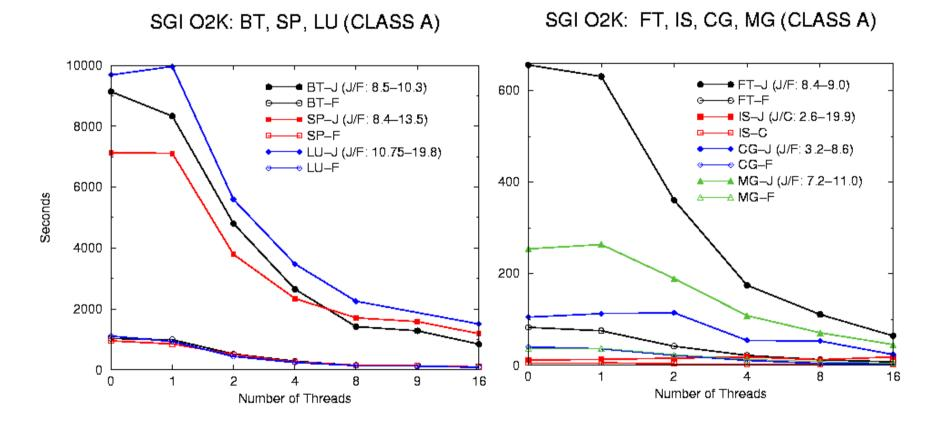
IBM p690: BT, SP and LU (CLASS A)

IBM p690: FT, IS, CG, MG (CLASS A)





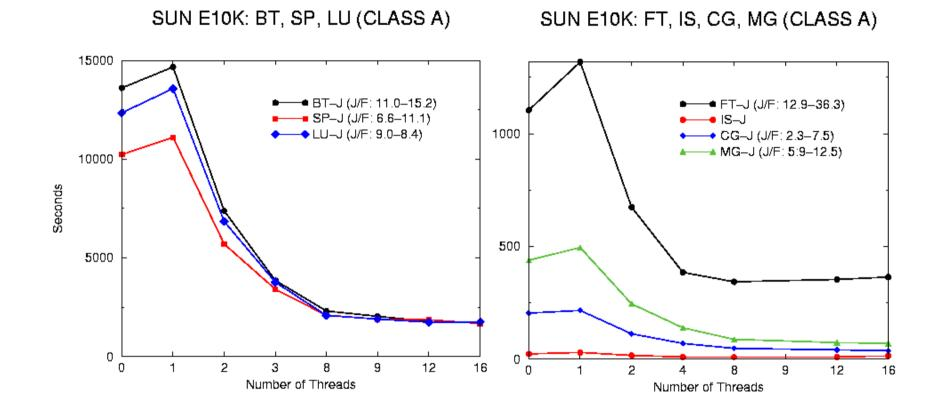
## SGI Origin 2000 (250 MHz, 32 procs, 8 GB), Java 1.1.8





**IPDPS03 Java WS** 

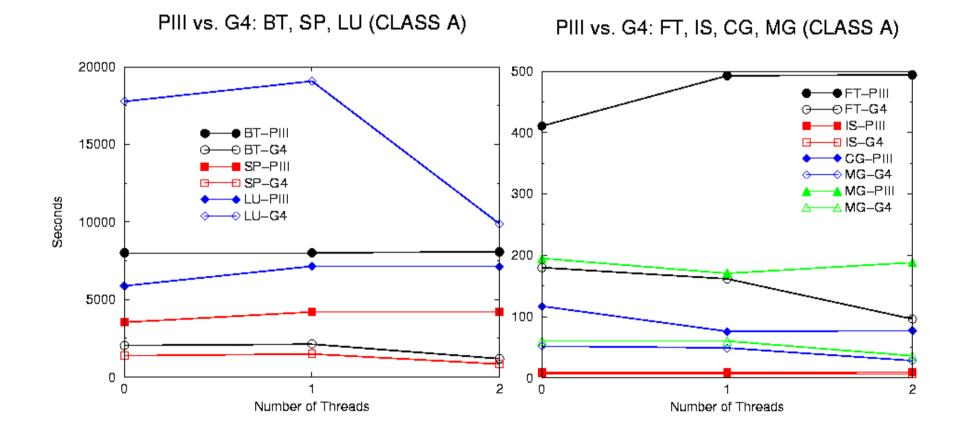
## Sun E-10000 (333 MHz, 16 proc, 8 GB), Java 1.1.3





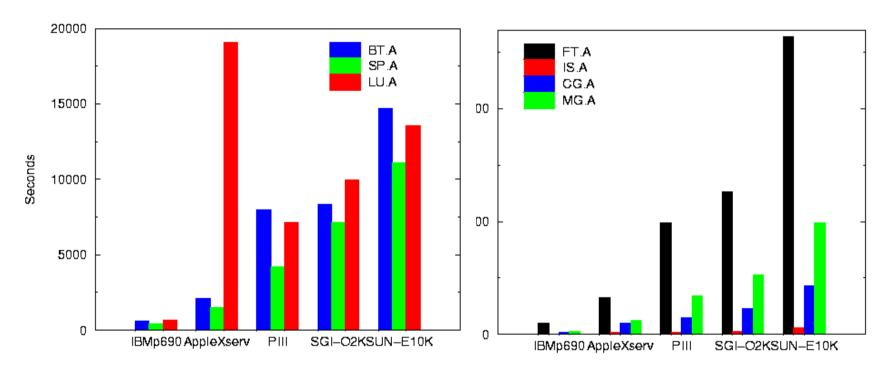
**IPDPS03 Java WS** 

## PIII vs. Apple-Xserv (G4), Java 1.3.0





## **Performance and Scalability Summary**

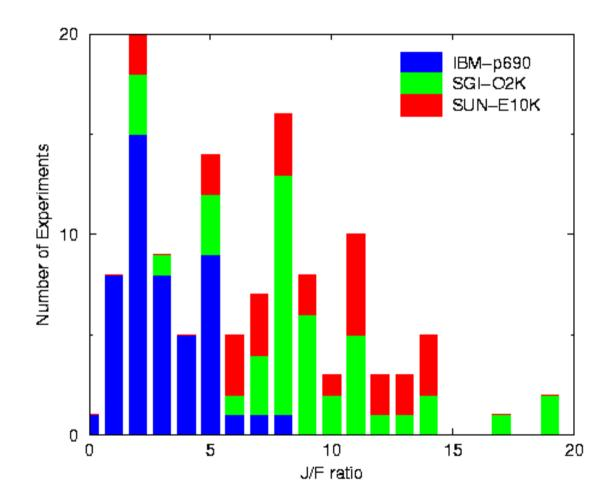


BT, SP, LU: across machines

FT, IS, CG, MG: across machines



## J/F Performance Ratio





**IPDPS03 Java WS** 

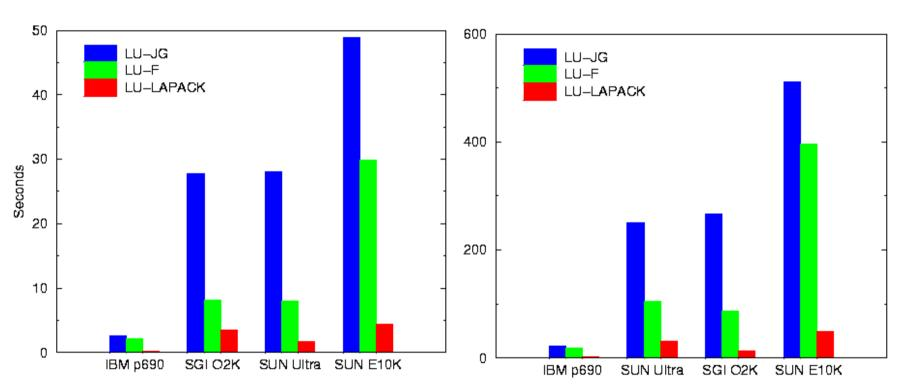
## NPB vs. Java Grande Benchmarks

www.epcc.ed.ac.uk/computing/research\_activities/java\_grande

	J/F ratio	Speedup
JG Benchmarks	1-2	
NPB3.0-jav	1-19	35%



## **Grande LU Benchmark**



Java Grande LU-B

Java Grande LU-C



## **Java Performance Issues**

- Array access overhead (boundary checking)
- Data overhead (moving more data around)
- Instructions overhead (J/F instructions ~ 10)



## Conclusions

- Compile once run everywhere
- Acceptable performance
- Expressive language
- Build-in multithreading
- FORTRAN->Java translation is simple

#### VS.

- Median J/F performance is 5-6
- Scalability is 35% on 10-30 processors

