# Embedded SSL

#### Christophe Kiennert, Pascal Urien



Embedded SSL - Christophe Kiennert, Pascal Urien

#### Introduction

- TLS/SSL is the Holy Grail of WEB security
  - Many applications may be secured by SSL
    - HTTP, FTP, SIP, SMTP, POP, ...
- TLS is secured, but what about trust ?
  - Branch Prediction Attacks (2006) may recover an RSA key during a single calculation
  - Instruction Cache Attacks (2005) may recover an AES key in 65 milliseconds
  - These attacks work with OpenSSL, which runs on more than 60 percent of the world's server installations.
- TLS/SSL stacks are running on untrustworthy computers



#### Security issues to be addressed

- Certificates are checked by host computers
- Unknown certificates are approved by users
- RSA private key may be recovered (client's side)
- TLS master secret may be recovered
  - Session hijacking
- No plug and play architecture
  - Host computer must be configured with the CA Certificate

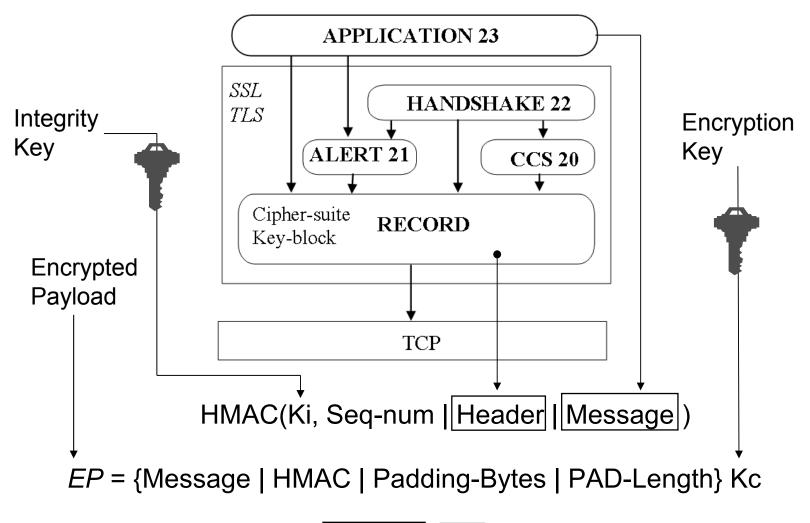


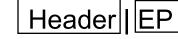
### About TLS

- Server authentication or mutual authentication
- Authentication based on X509 certificates
- Once the certificates have been verified, keying material is generated on both client and server for encryption of subsequent messages
- HTTP and SSL can be split in two parts
  - An HTTPS session begins by a pure SSL exchange, 4 ways (full session) or 3 ways (resume session) handshake
  - Afterwards HTTP messages are tunneled in SSL packets
- Embedded SSL exploits this idea



#### **TLS Stack Structure**





# Basic key calculations

#### For Full Sessions

- A PreMasterSecret is sent by the client encrypted with the server public key
  - { PreMasterSecret } KPubS
- master-secret = PRF(PreMasterSecret, "master secret", ClientRandom
   | ServerRandom)
- If a client certificate is required (mutual authentication) it is forwarded to the server, and authenticated by a signature generated with the client private key.

#### For Resume Sessions

- A master secret has already been computed, it is identified by an index, named the Session-ID
- Negotiated cryptographic algorithms are identified by a two bytes value labeled CipherSuite.
- key-block = PRF(master-secret, "key expansion", ServerRandom | ClientRandom)



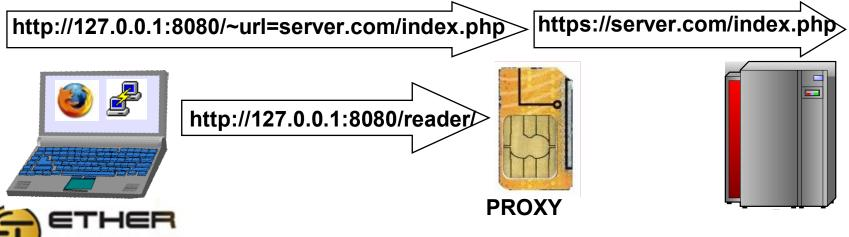
### Embedded SSL main idea

- A TLS session is split in two phases.
  - First (*Phase I*) deals with authentication and cryptographic key calculations
  - Second (*Phase II*) takes advantage of the previously created secure channel, in order to exchange information between applications in a safe context.
- Phase I performed in smartcard
- Phase II performed on client computer
  - If performed in smartcard, throughput is about 10 Kbit/s, incompatible with common multimedia files



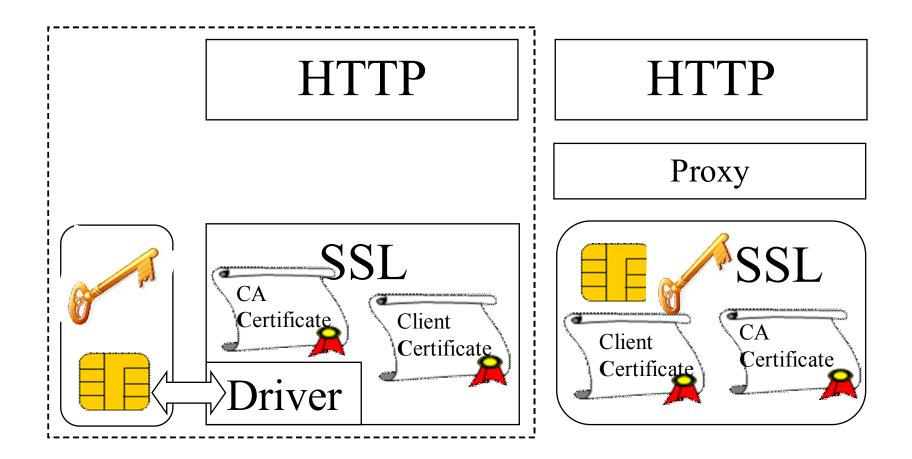
# The Embedded SSL Platform

- A Browser
- A Proxy Software
  - Runs the SSL record layer
  - http://127.0.0.1:8080/~url=server.com/index.php
  - http://127.0.0.1:8080/reader/apdu?=data
- A Smart Card
  - Runs the SSL stack
- A WEB Server
  - Configured for SSL session with mutual authentication

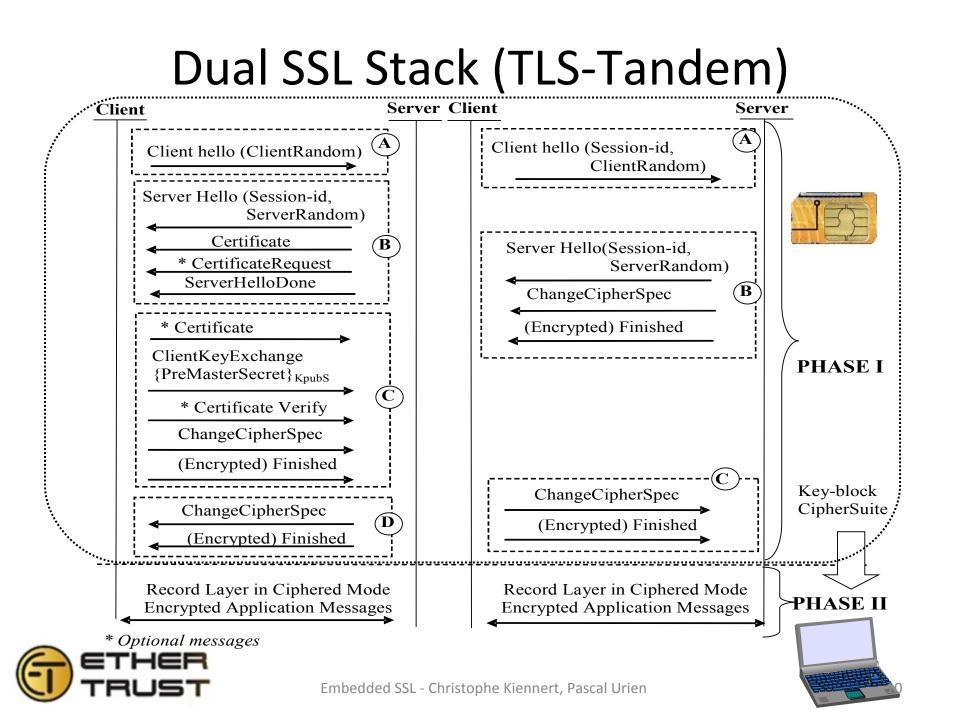


Embedded SSL - Christophe Kiennert, Pascal Urien

#### Classical architecture vs our approach



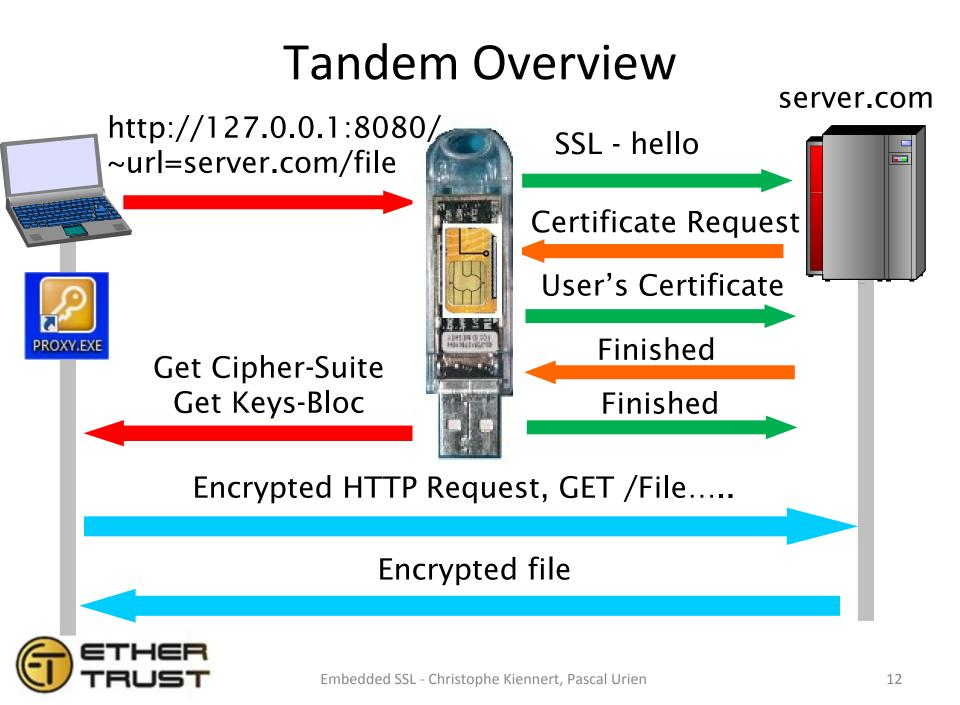




### **Specificities & Benefits**

- Based on EAP-TLS smartcards
  - EAP-TLS is a transparent encapsulation of TLS
- Typical performances
  - TLS full mode, 4 s
  - TLS resume mode, 2s
- SSL smart cards present the following security benefits :
  - The server's certificate is checked in a trusted computing environment, *anti-phising feature*.
  - Client RSA keys are handled by a trusted computing environment, in *state-full* way
  - Full and Resume sessions are managed by a trusted computing environment.





### **TLS-Tandem Card Commands**

- *Verify-PIN*, unlocks the application via a user's PIN.
- Set-Identity, activates an electronic identity e.g. all credentials needed by the TLS session for mutual authentication (Certification Authority certificate, user's certificate, user's RSA private key...).
- *Reset*, resets the EAP-TLS state machine.
- Process-EAP-TLS, processes a TLS packet and returns the associated response.
- Get-CipherSuite, reads the CipherSuite value (a two bytes value)
- *Get-Key-Block*, collects the list of ciphering and integrity keys (typically four values of 16 bytes).



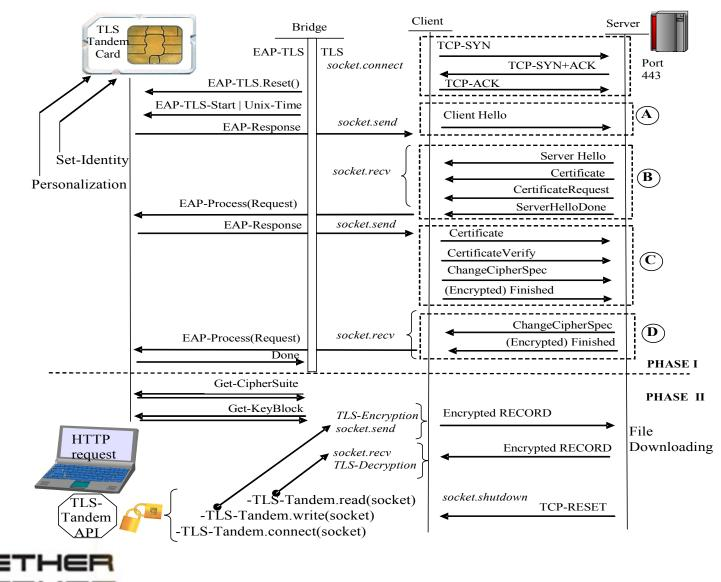
#### **TLS-Tandem API**

- The TLS-Tandem API offers three high levels procedures,
  - TLS-Tandem.connect() realizes Phase I operations, either in full or resume mode.
  - TLS-Tandem.write() encrypts and sends data in the Phase II context.
  - TLS-Tandem.read() reads and decrypts data in the Phase II context.
- Close to the OPENSSL paradigm :

// creates an SSL context, e.g. sets CA certificate, client's certificate
ssl= new (ctx);
// creates a sbio object linked to socket s
sbio = BIO\_new\_socket(s, BIO\_NOCLOSE);
// links ssl and sbio objects to socket s SSL\_set\_bio(ssl,sbio,sbio);
// performs TLS Phasel
SSL\_connect(ssl);
// reads data from TLS peer in PhaseII
length= SSL\_read(ssl, buffer,sizeof(buffer));
// sends data to TLS peer in PhaseII.
error = SSL\_write(ssl,buffer,length);
// releases an SSL context
destroy(ctx):
Embedded SSL - Christophe Kiennert, Pascal Urien



#### Choreography



#### Security issues

- The trust relies on the proxy application integrity
- A corrupted software could induce hijacking
- Possible protections :
  - Digest control
  - Signature checking
  - Downloading from trusted servers



### Conclusion

- TLS-based applications may be secured with smart cards
- Today, Phase II cannot reasonnably be managed by smartcards (throughput is less than 2000 bytes/s)
- Embedded SSL is applied to identity management (such as OpenID), suppressing the login/password concept



http://autoconnect.me/