#### Java-based Distributed Architectures for Intensive Computations related to Electrical Grids

#### M. Di Santo, N. Ranaldo, A. Vaccaro, E. Zimeo

Department of Engineering - RCOST University of Sannio, Benevento, Italy <u>zimeo@unisannio.it</u>



IPDPS 2004 Work. on Java for Parallel and Distributed Computing Santa Fe, New Mexico, USA 26 April 2004

### Introduction <sup>1/4</sup>

- On-line power systems security analysis (OPSSA) is one of the most relevant assessments made to assure the optimal control and management of electrical networks
- There are many phenomena (contingencies) that can compromise power systems operation
  - an unexpected variation in the power system structure
  - a sudden change of the operational conditions
- OPSSA deals with the assessment of the security and reliability levels of the system under any possible contingency

#### Introduction <sup>2/4</sup>

Three main steps:

- 1. Screening of the most "credible" contingences
- 2. Predicting their impact on the entire system operation
  - the contingencies analysis is performed according to the (n-1) criterion
  - for each credible contingency, the simulation of the system behaviour and the verification of operational limits violations
  - the system behavior is verified finding the solution of the system state equations (power flow or load flow equations)
- 3. Preventive and corrective controlling
  - identification of proper control actions able to reduce the risk of system malfunctioning

### Introduction <sup>3/4</sup>

- Focus: on-line prediction (step 2)
  - computation times should be less than few minutes for information to be useful
- Unfortunately OPSSA is computing and data intensive
  - structure of modern power systems
  - computational complexity of algorithms
  - number of contingencies to analyze
- New methodologies to reduce computational times
  - parallel processing on supercomputers and then on cluster and network of workstations (to reduce costs) has been employed (i.e. PVM)

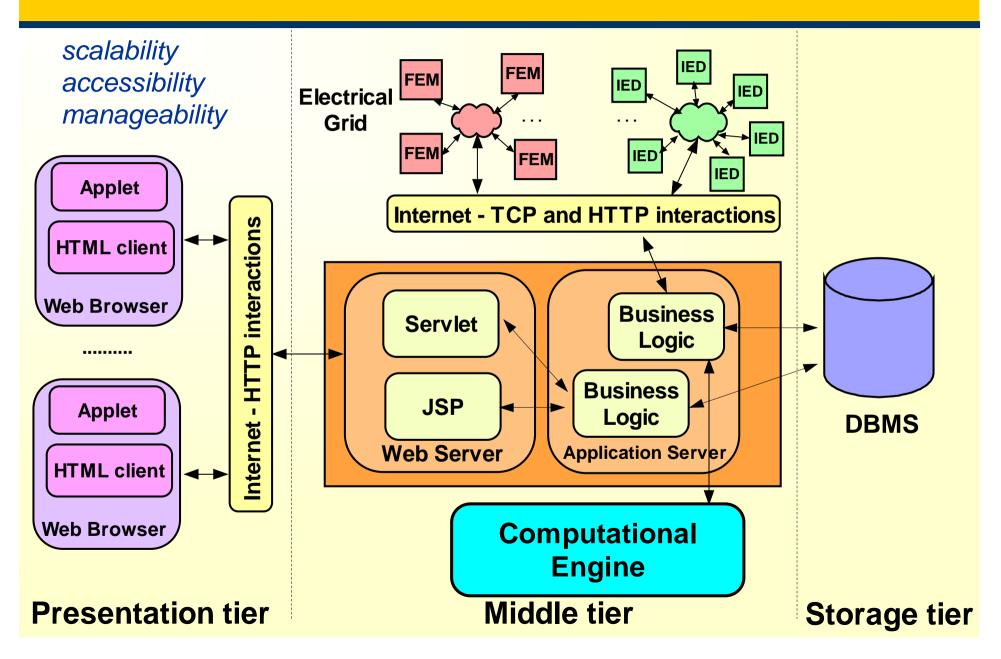
## Introduction 4/4

- Our proposal:
  - A java-based distributed architecture instead of PVM
- Advantages:
  - Programming is easier
  - Portability is assured on each architecture implementing a JVM
  - Better integration with Web technologies
  - Object-Oriented programming allows for adopting architectural and design patterns
- Disadvantages:
  - Efficiency is reduced due to Java communication overheads
  - Execution time is higher due to interpretation

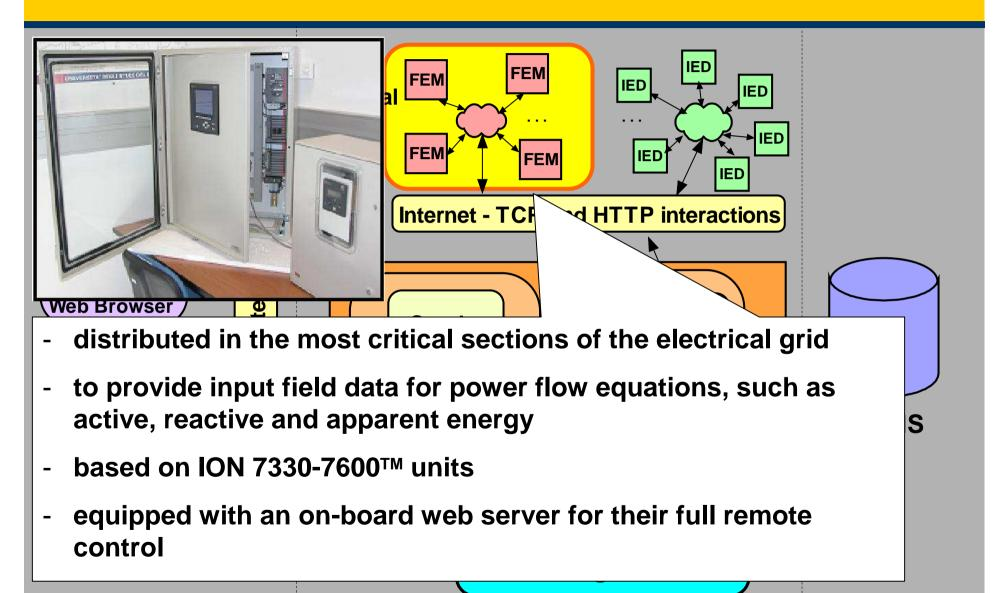
### **Contents**

- The overall distributed architecture
- Computational engine
  - Algorithms
  - Design goals
  - RMI based implementation
  - ProActive based implementation
- Deployment on a testbed
- Conclusions and future work

#### The overall distributed architecture



#### A network of field power meters (FEMs)

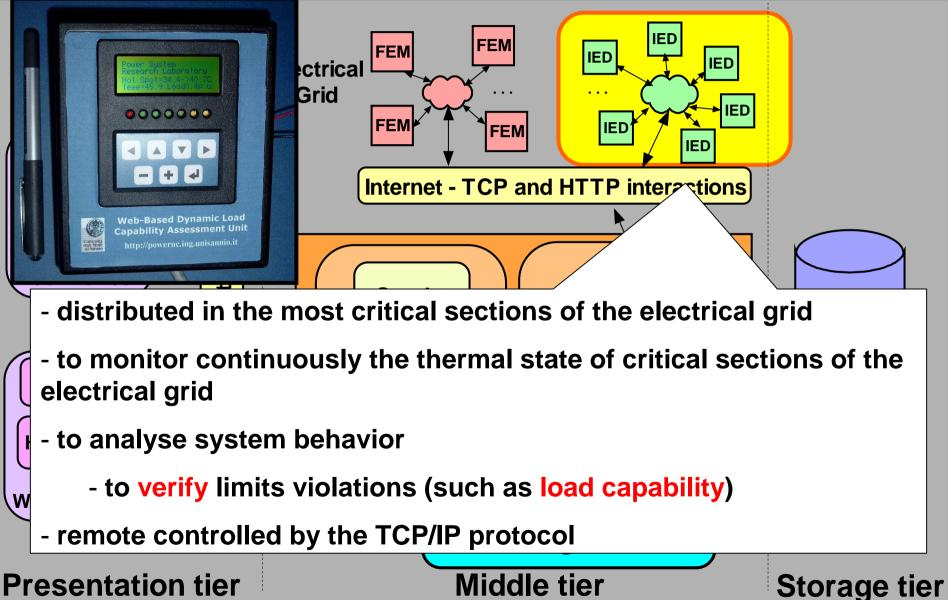


**Presentation tier** 

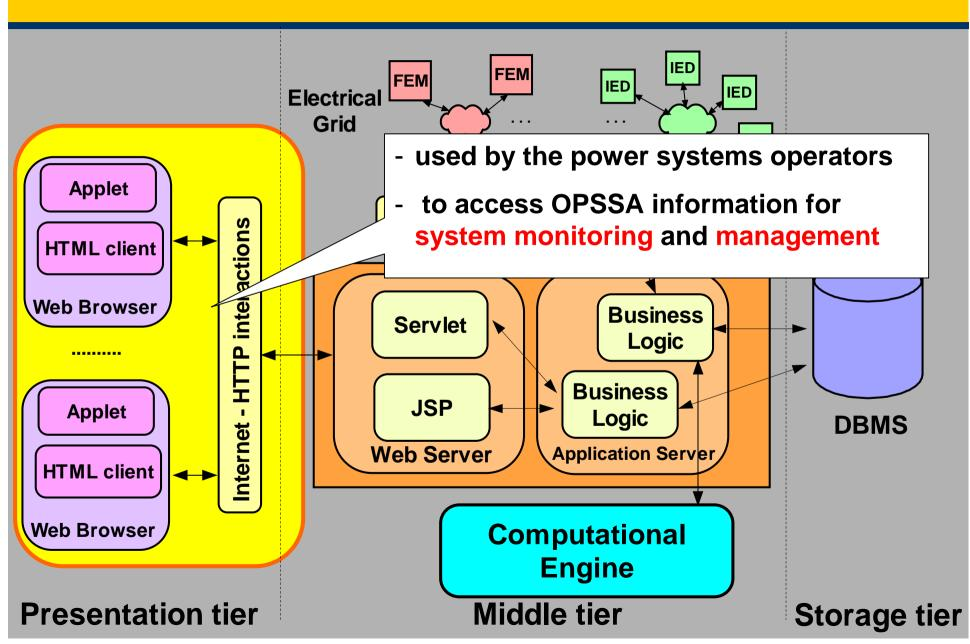
**Middle tier** 

**Storage tier** 

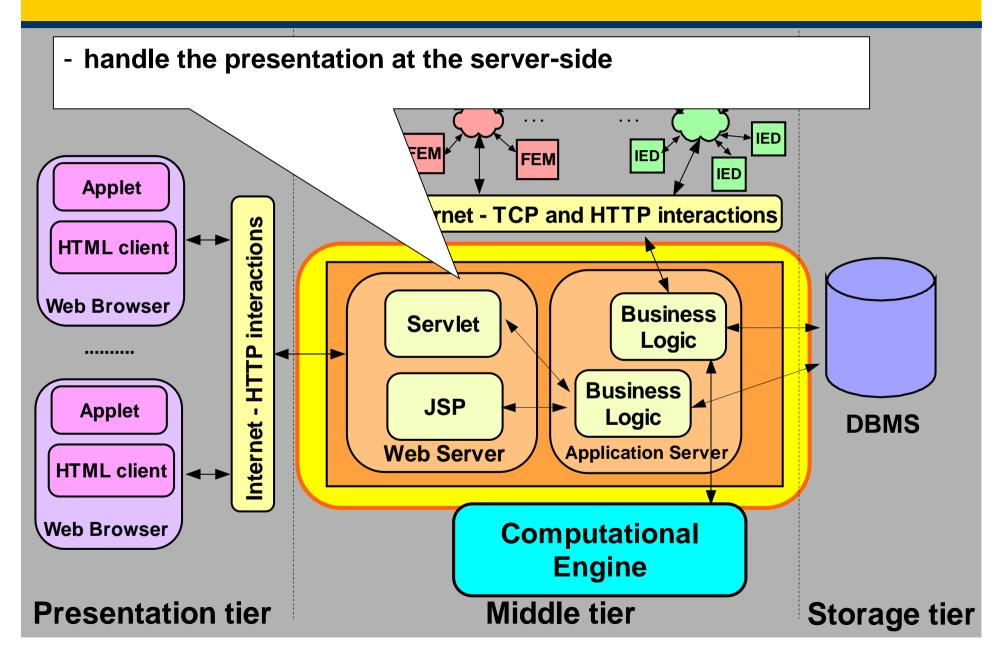
#### A network of distributed Intelligent Electronic **Devices (IEDs)**



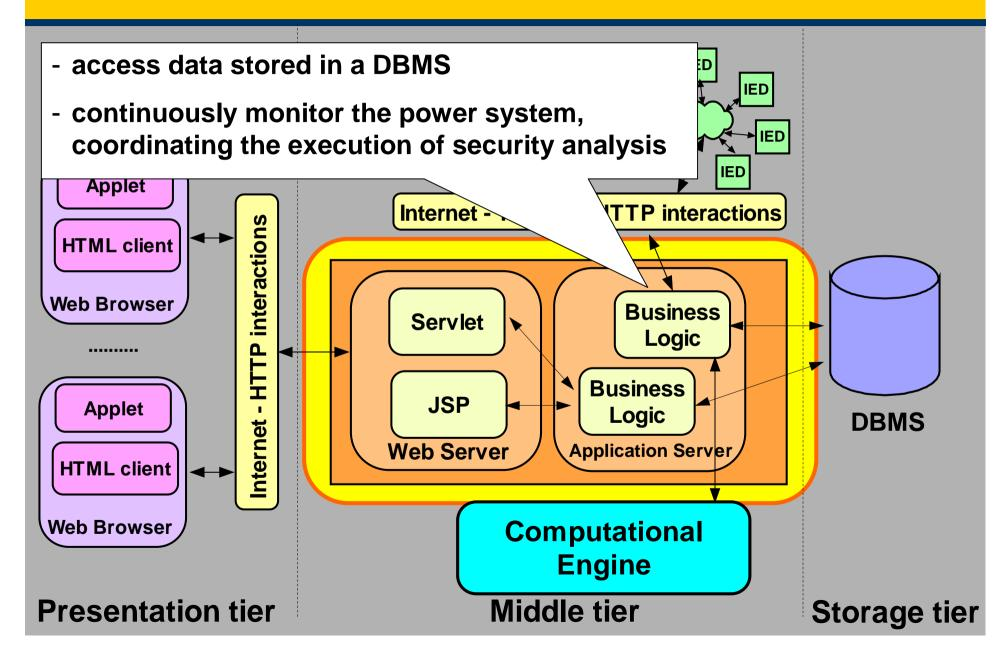
#### **Clients**



#### Web components

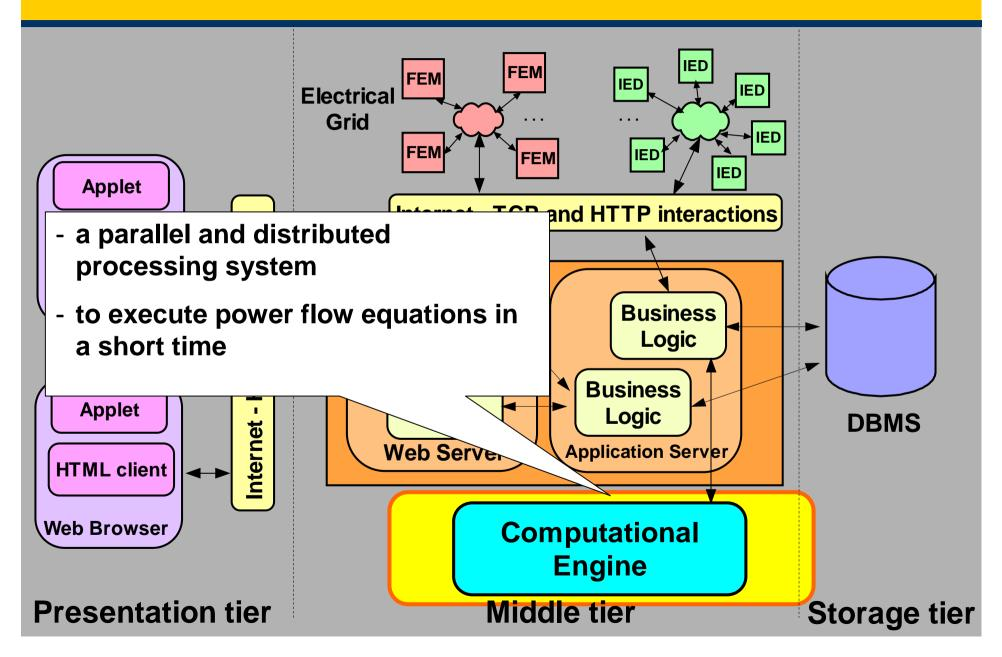


# **Business Logic Components**



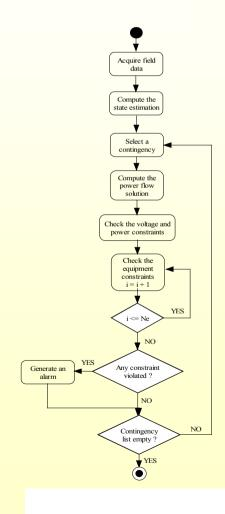
#### A DataBase Management System (DBMS) IED FEM FEM IED **IED** - used to permanently store output data IED remote accessed IED Appret Internet - TCP and H ractions interactions **HTML** client Web Browser **Business** Servlet Logic НТТР ......... **Business JSP** Applet Logic DBMS Internet **Web Server Application Server** HTML client Web Browser **Computational** Engine **Middle tier Presentation tier Storage tier**

### **Computational Engine**

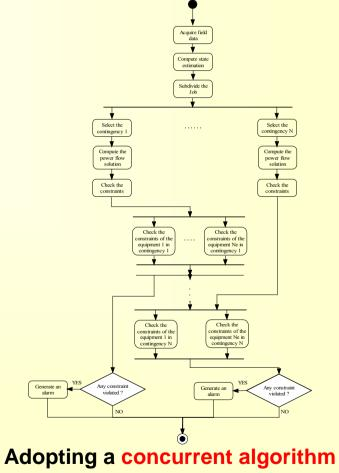


# **Computational engine: algorithm**

Sequential algorithm



Concurrent algorithm



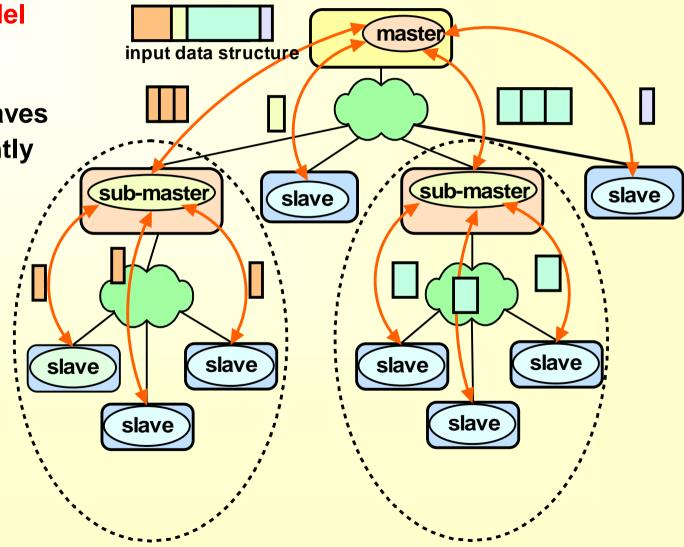
based on the domain decomposition

#### **Computational Engine: design goals**

- The computational engine is designed as a framework, whose main goals are:
  - 1. high performance
    - The framework is to be able to compute the analysis of each contingency in parallel with the others
  - 2. flexibility and scalability
    - The framework is to be able to exploit all the available resources to minimize the computation time
  - 3. hierarchy
    - The framework is to be able to exploit clusters of workstations or networks of workstations handled by frontends
- Architectural design solution: hierarchical master/slave model

## The hierachical m/s model <sup>1/3</sup>

- hierarchical master/slave model
  - object-level parallelism
  - master and slaves are transparently created



### The hierachical m/s model <sup>2/3</sup>

- Three implementation problems:
  - Task allocation in order to minimize the execution time
    - Time minimization algorithm
  - Object-oriented design to support a transparent hierarchical master/slave model
    - Hierarchical master/slave pattern
  - Object-oriented implementation to support a distributed and parallel implementation of the hierarchical master/slave pattern
    - RMI based implementation
    - ProActive based implementation

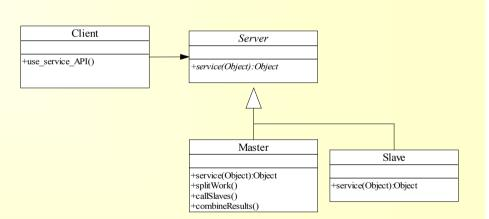
## **Task allocation: time minimization**

- This phase is important and complex due to the heterogeneity of hardware architectures
  - to minimize load imbalance, the workload should be distributed dynamically and adaptively to the changing conditions of resources.
- We consider only static information
  - Defined N as the number of independent sub-tasks in which the overall task is divided;
  - *n* as the number of available resources at a certain level;
  - and  $t_i$  as the elapsed time that the resource *i* needs to complete a single sub-task;
  - $n_i$  the number of sub-tasks assigned to the resource *i*
  - the problem to minimize the execution time using assigned resources can be formulated as follows:

$$\begin{cases} n_1 \cdot t_1 = n_2 \cdot t_2 = \dots = n_n \cdot t_n \\ \sum_{i=1}^n n_i = N \end{cases}$$

#### The hierachical m/s pattern

- M/S pattern:
  - splitWork() is used to create slave objects, to allocate them onto the available resources, and to partition a task into sub-tasks.
  - callSlaves() is used to call the method service() on all the slave objects, which perform the same computation with different inputs.
  - combineResults() is used to combine the partial results in order to produce the final result.
- Hierarchical M/S pattern:
  - An additional class (Server) is introduced
  - service() is used to hide the difference between master and slave objects



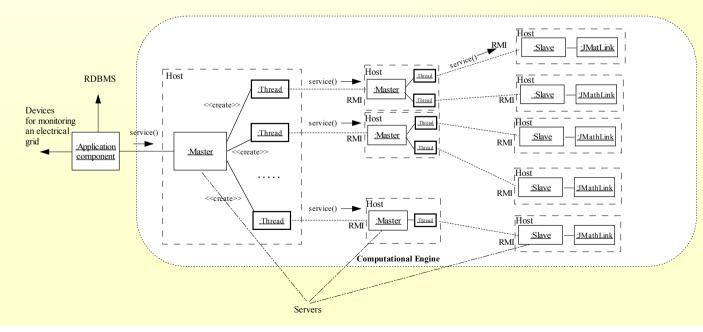
## **HM/S pattern implementation**

- To support distributed and parallel implementation of HM/S pattern
  - service() has to be asynchronously invoked
  - Each service() method has to be executed by a different computational resources
- Solutions: an object-oriented middleware based on remote method invocations
  - RMI the well known middleware provided by SUN
  - ProActive Java library for seamless sequential, concurrent and distributed programming
    - It is based on the active object pattern and allows for invoking a method of an active object respecting the same syntax of local invocations
    - the invocation mechanism is asynchronous, and implemented through future objects
    - It does not require manually stub generation

# **RMI implementation of HM/S pattern**

#### • Each Server

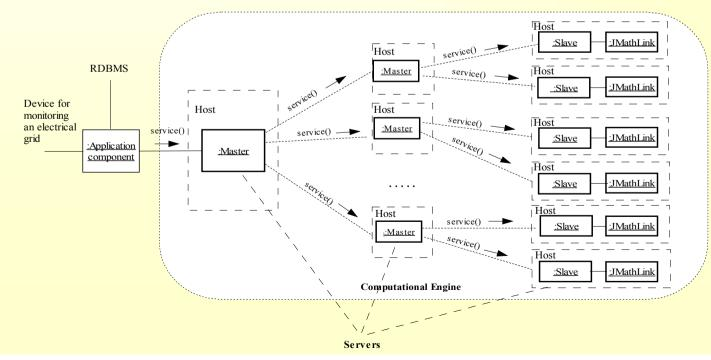
- is defined as a remote object
- is allocated onto a different computational resource
- its method service() has to be asynchronously and remotely invoked by the client
- the asynchronous invocation is implemented by invoking service() within a dedicated thread of control



# **ProActive implementation of HM/S p.**

#### • Each Server

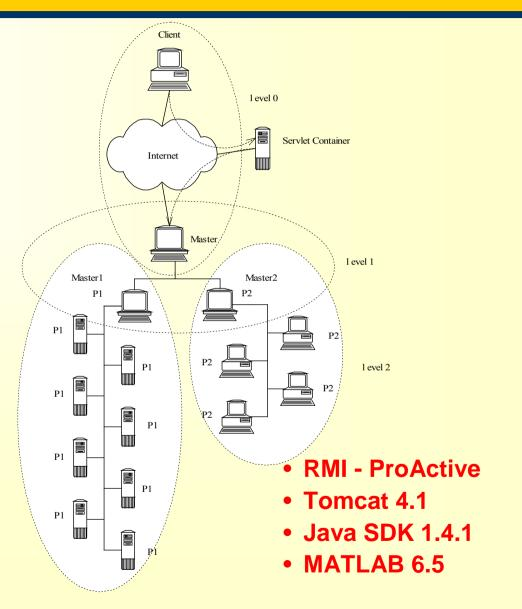
- is defined as an active object (that can be dynamically created)
- is allocated on a different computational resource (dynamically)
- its method service() has to be asynchronously and remotely invoked by the client.
- the asynchronous invocation is directly supported by ProActive



#### **Software platform evaluation on a testbed**<sup>1/2</sup>

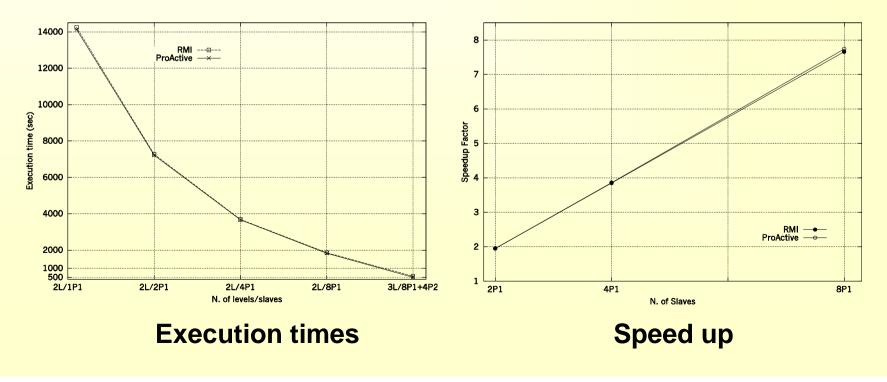
- Standard IEEE 118-nodes test network
  - electrical network description is local to each computational resource
- The experiments refer to 186 contingencies
- A COW with P1 proc.
  - P1 = Pentium II 350 MHz
- A NOW with P2 proc.
  - P2 = Pentium IV 2 GHz

$$\begin{cases} n_1 = n_2 = \dots = n_8 = 6 & P_1 \\ n_1 = n_2 = \dots = n_4 = 35 & P_2 \end{cases}$$



#### Software platform evaluation on a testbed <sup>2/2</sup>

- The framework shows good results
- RMI vs ProActive:
  - Exibhit almost the same results (ProActive is based on RMI)
  - ProActive simplifies parallel and distributed programming
  - ProActive enables group communication (not used in this work)



#### **Conclusions and Future Work**

- A distributed Web-based architecture for the OPSSA implemented by using RMI and ProActive middleware, has been presented
- Experimental results demonstrate the validity of the framework and its applicability to obtain results in more and more realistic and useful times
- In a parallel work we are:
  - using ProActive atop HiMM in a Grid Environment
  - adopting a broker-based architecture to automatically acquire resources and split the workload
- In the future we intend:
  - to include the solution of the power flow equations in the dynamic scenario
  - to extend our mapping algorithms in order to consider also communication tasks
  - to employ group communication in order to reduce communication overheads