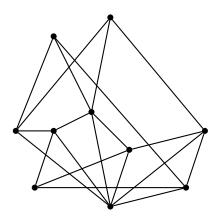
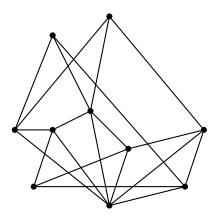
#### Claire Pennarun

From joint work with David Auber, Nicolas Bonichon and Paul Dorbec

LaBRI, Bordeaux

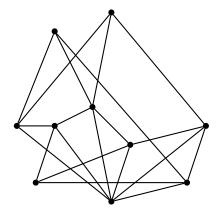
January 16<sup>th</sup>, 2015





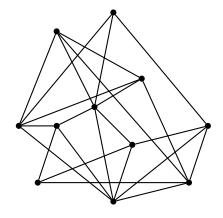
How can we draw graphs without too much effort when the graph **changes**?

addition of nodes

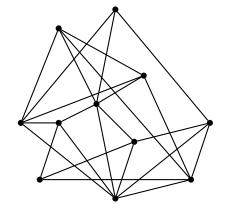


How can we draw graphs without too much effort when the graph **changes**?

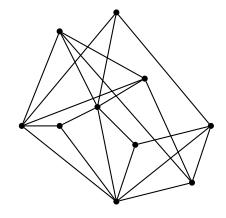
addition of nodes



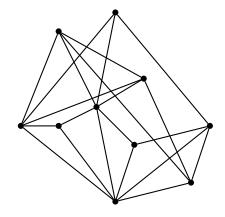
- addition of nodes
- deletion of nodes



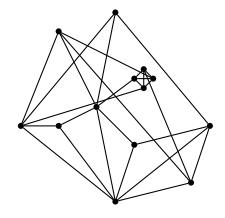
- addition of nodes
- deletion of nodes



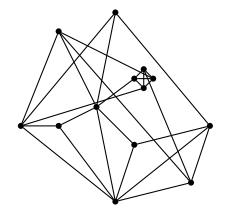
- addition of nodes
- deletion of nodes
- node "expansion"



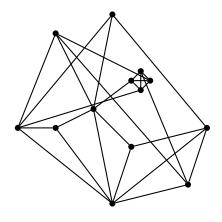
- addition of nodes
- deletion of nodes
- node "expansion"



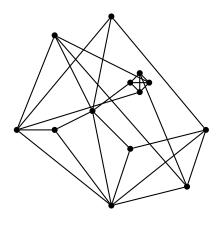
- addition of nodes
- deletion of nodes
- node "expansion"



- addition of nodes
- deletion of nodes
- node "expansion"
- Looking for linear algorithms, easy to implement



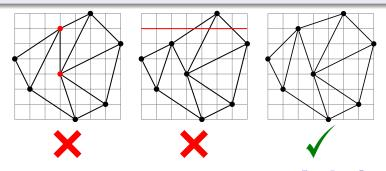
- addition of nodes
- deletion of nodes
- node "expansion"
- Looking for linear algorithms, easy to implement
- Preservation of the global "image" of the graph



#### **Definition**

A rook-drawing of a graph of n vertices:

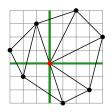
- Straight-lines
- Regular grid  $n \times n$
- One vertex per line and column exactly



#### **Definition**

A rook-drawing of a graph of n vertices:

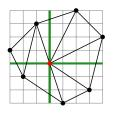
- Straight-lines
- Regular grid  $n \times n$
- One vertex per line and column exactly

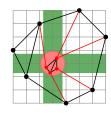


#### **Definition**

A rook-drawing of a graph of n vertices:

- Straight-lines
- Regular grid  $n \times n$
- One vertex per line and column exactly

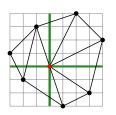


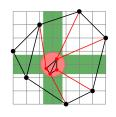


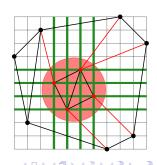
#### **Definition**

A rook-drawing of a graph of n vertices :

- Straight-lines
- Regular grid  $n \times n$
- One vertex per line and column exactly







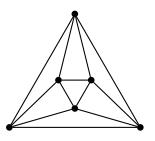
Is there a planar rook-drawing for every planar graph?

Is there a planar rook-drawing for every planar graph?

- Straight-lines drawing ([Fáry, 1948] : every planar graph)
- Grid drawing ([de Fraysseix, 1988], [Schnyder, 1990] : every planar graph on an  $(n-2) \times (n-2)$  grid)

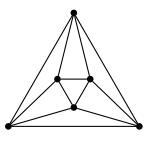
#### Is there a planar rook-drawing for every planar graph?

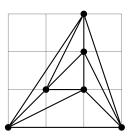
- Straight-lines drawing ([Fáry, 1948] : every planar graph)
- Grid drawing ([de Fraysseix, 1988], [Schnyder, 1990] : every planar graph on an  $(n-2) \times (n-2)$  grid)



#### Is there a planar rook-drawing for every planar graph?

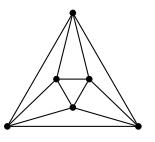
- Straight-lines drawing ([Fáry, 1948] : every planar graph)
- Grid drawing ([de Fraysseix, 1988], [Schnyder, 1990] : every planar graph on an  $(n-2) \times (n-2)$  grid)




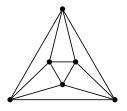


#### Is there a planar rook-drawing for every planar graph? No!

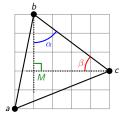
- Straight-lines drawing ([Fáry, 1948] : every planar graph)
- Grid drawing ([de Fraysseix, 1988], [Schnyder, 1990] : every planar graph on an  $(n-2)\times(n-2)$  grid)





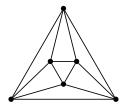


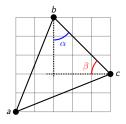




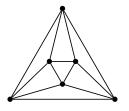
Three exterior nodes a, b and c. Inner nodes: inside the area (ab), (bc) and (ca).

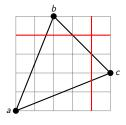
 $\alpha \geq$  45°,  $\beta \geq$  45°.  $\it Mab$  right-angled



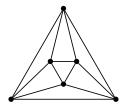


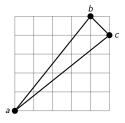
$$\alpha \geq$$
 45°,  $\beta \geq$  45°. *Mab* right-angled  $\alpha = \beta =$  45°  $\rightarrow x(b) = y(c)$ .



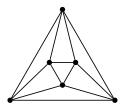


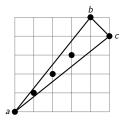
$$\alpha \geq 45^{\circ}$$
,  $\beta \geq 45^{\circ}$ .  $Mab$  right-angled  $\alpha = \beta = 45^{\circ} \rightarrow x(b) = y(c)$ . (bc) prevents any node to fill the line under  $b$  or the column at the left of  $c$ .





$$\alpha \geq$$
 45°,  $\beta \geq$  45°.  $Mab$  right-angled  $\alpha = \beta =$  45°  $\rightarrow x(b) = y(c)$ . ( $bc$ ) prevents any node to fill the line under  $b$  or the column at the left of  $c$ . Fill these line and column with  $c$  and  $b$ !  $x(b) = y(c) = n - 1$ .



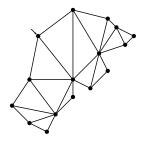


Three exterior nodes a, b and c. Inner nodes: inside the area (ab), (bc) and (ca).

$$\alpha \geq$$
 45°,  $\beta \geq$  45°.  $Mab$  right-angled  $\alpha = \beta =$  45°  $\rightarrow x(b) = y(c)$ . ( $bc$ ) prevents any node to fill the line under  $b$  or the column at the left of  $c$ . Fill these line and column with  $c$  and  $b$ !  $x(b) = y(c) = n - 1$ .

Inner nodes: along a diagonal.

A graph is outerplanar if it has a planar drawing such that all its vertices are on the outer face.

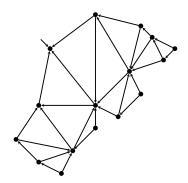


#### Result

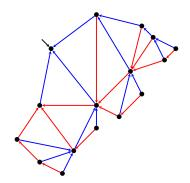
Every outerplanar graph has a rook-drawing which can be computed in linear time.

- edges of G outerplanar map  $\rightarrow T_r$ ,  $T_b$
- edges of  $T_r$ : between u and its first non-descendant found after u in a clockwise pre-ordering of  $T_b$ .

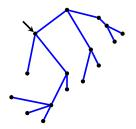
- edges of G outerplanar map  $\rightarrow T_r$ ,  $T_b$
- edges of  $T_r$ : between u and its first non-descendant found after u in a clockwise pre-ordering of  $T_b$ .



- edges of G outerplanar map  $\rightarrow T_r$ ,  $T_b$
- edges of  $T_r$ : between u and its first non-descendant found after u in a clockwise pre-ordering of  $T_b$ .

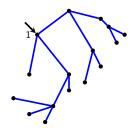


- edges of  $G \rightarrow T_r$ ,  $T_b$
- edges of  $T_r$ : between u and its first non-descendant found after u in a clockwise pre-ordering of  $T_b$ .



### [Bonichon, Gavoille, Hanusse, 2005]

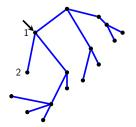
- edges of  $G \rightarrow T_r$ ,  $T_b$
- edges of  $T_r$ : between u and its first non-descendant found after u in a clockwise pre-ordering of  $T_b$ .



x : ccw pre-order depth-first

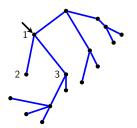
• y : ccw post-order depth-first

- edges of  $G \rightarrow T_r$ ,  $T_b$
- edges of  $T_r$ : between u and its first non-descendant found after u in a clockwise pre-ordering of  $T_b$ .



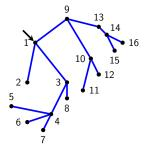
- x : ccw pre-order depth-first
- y : ccw post-order depth-first

- edges of  $G \rightarrow T_r$ ,  $T_b$
- edges of  $T_r$ : between u and its first non-descendant found after u in a clockwise pre-ordering of  $T_b$ .



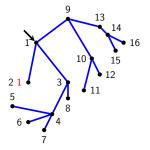
- x : ccw pre-order depth-first
- y : ccw post-order depth-first

- edges of  $G \rightarrow T_r$ ,  $T_b$
- edges of  $T_r$ : between u and its first non-descendant found after u in a clockwise pre-ordering of  $T_b$ .



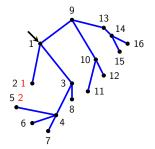
- x : ccw pre-order depth-first
- y : ccw post-order depth-first

- edges of  $G \rightarrow T_r$ ,  $T_b$
- edges of  $T_r$ : between u and its first non-descendant found after u in a clockwise pre-ordering of  $T_b$ .



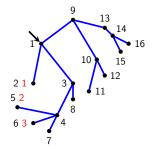
- x : ccw pre-order depth-first
- y : ccw post-order depth-first

- edges of  $G \rightarrow T_r$ ,  $T_b$
- edges of  $T_r$ : between u and its first non-descendant found after u in a clockwise pre-ordering of  $T_b$ .



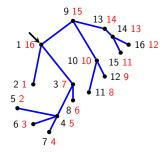
- x : ccw pre-order depth-first
- y : ccw post-order depth-first

- edges of  $G \rightarrow T_r$ ,  $T_b$
- edges of  $T_r$ : between u and its first non-descendant found after u in a clockwise pre-ordering of  $T_b$ .



- x : ccw pre-order depth-first
- y : ccw post-order depth-first

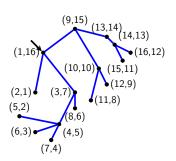
- edges of  $G \rightarrow T_r$ ,  $T_b$
- edges of  $T_r$ : between u and its first non-descendant found after u in a clockwise pre-ordering of  $T_b$ .



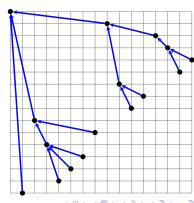
- x : ccw pre-order depth-first
- y : ccw post-order depth-first

#### [Bonichon, Gavoille, Hanusse, 2005]

- edges of  $G \to T_r$ ,  $T_b$
- edges of  $T_r$ : between u and its first non-descendant found after u in a clockwise pre-ordering of  $T_h$ .

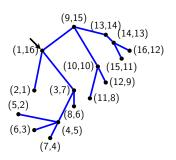


• x : ccw pre-order depth-first • y : ccw post-order depth-first

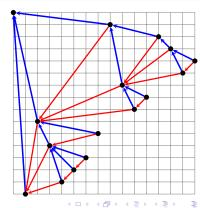


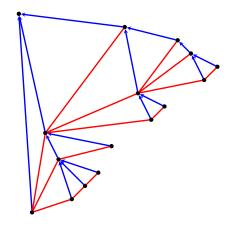
#### [Bonichon, Gavoille, Hanusse, 2005]

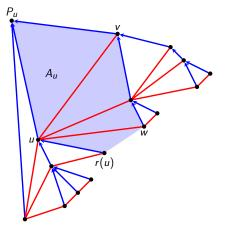
- edges of  $G \to T_r$ ,  $T_b$
- edges of  $T_r$ : between u and its first non-descendant found after u in a clockwise pre-ordering of  $T_h$ .



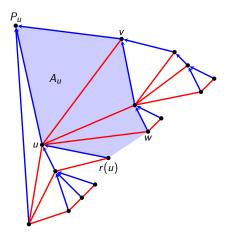
x : ccw pre-order depth-first • y : ccw post-order depth-first







For each vertex u not a leaf of  $T_r$ : define an area  $A_u$  with only red edges leading to u (the areas  $A_i$  are disjoint).

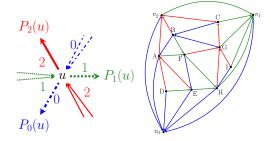


For each vertex u not a leaf of  $T_r$ : define an area  $A_{\mu}$  with only red edges leading to u (the areas  $A_i$  are disjoint).

The drawing is planar within  $A_{\mu}$  and blue and red edges can not cross.

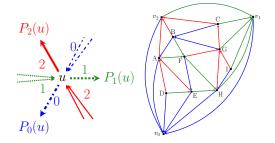
### Schnyder woods

A Schnyder wood is a partition of the edges of a triangulation in three trees  $T_0$ ,  $T_1$  and  $T_2$  (directed toward the root) and with a particular configuration around each node :



### Schnyder woods

A Schnyder wood is a partition of the edges of a triangulation in three trees  $T_0$ ,  $T_1$  and  $T_2$  (directed toward the root) and with a particular configuration around each node :



#### [Schnyder 1989]

Every plane triangulation admits at least one Schnyder wood, and it can be computed in linear time.

### Polyline rook-drawing for planar graphs

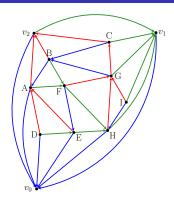
We consider G a maximal plane graph (with exterior nodes  $v_0$ ,  $v_1$  and  $v_2$ ).

#### Main result

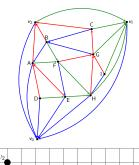
Every planar graph with n nodes admits a planar polyline rook-drawing, with at most n-2 bends (at most one per edge). Such a drawing can be computed in linear time.

Proof : based on an algorithm of [Bonichon, Mosbah, Le Saëc, 2002] optimizing the area of a polyline drawing.

•  $(T_0, T_1, T_2)$ : Schnyder wood of G.

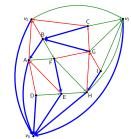


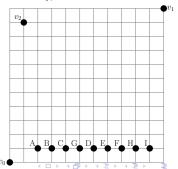
- $(T_0, T_1, T_2)$ : Schnyder wood of G.
- $v_0 = (0,0), v_1 = (n-1, n-1), v_2 = (1, n-2).$



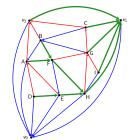


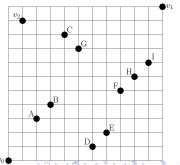
- $(T_0, T_1, T_2)$ : Schnyder wood of G.
- $v_0 = (0,0), v_1 = (n-1, n-1), v_2 = (1, n-2).$
- x : clockwise preordering of  $T_0$  = {ABCGDEFHI}.



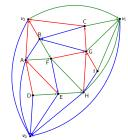


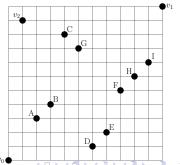
- $(T_0, T_1, T_2)$ : Schnyder wood of G.
- $v_0 = (0,0), v_1 = (n-1, n-1), v_2 = (1, n-2).$
- x : clockwise preordering of  $T_0$ = {ABCGDEFHI}.
- y : clockwise postordering of T<sub>1</sub> = {DEABFHIGC}.



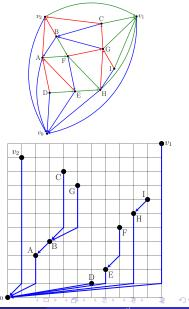


- $(T_0, T_1, T_2)$ : Schnyder wood of G.
- $v_0 = (0,0), v_1 = (n-1, n-1), v_2 = (1, n-2).$
- x : clockwise preordering of  $T_0$ = {ABCGDEFHI}.
- y : clockwise postordering of T<sub>1</sub> = {DEABFHIGC}.

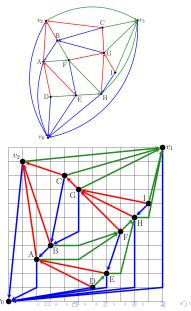




• The edges  $(u, P_0(u))$  are bent at  $(x(u), y(P_0(u)) + 1)$ 

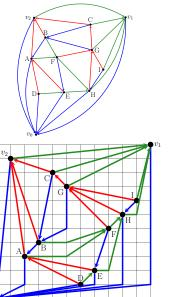


- The edges  $(u, P_0(u))$  are bent at  $(x(u), y(P_0(u)) + 1)$
- The edges  $(u, P_1(u))$  are bent at (x(last descendant(u)), y(u))
- The edges  $(u, P_2(u))$  are not bent.

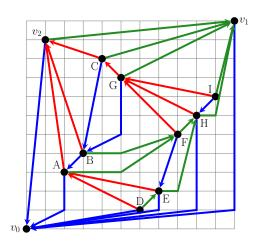


- The edges  $(u, P_0(u))$  are bent at  $(x(u), y(P_0(u)) + 1)$
- The edges  $(u, P_1(u))$  are bent at (x(last descendant(u)), y(u))
- The edges  $(u, P_2(u))$  are not bent.

Around a node :  $\#bends = \#\{blue\ children\}$  $\rightarrow n-2\ bends\ in\ the\ drawing$ 

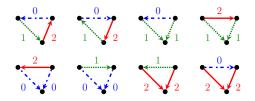


# Proof of planarity



#### Schnyder wood properties

If u is a descendant of v in  $T_i$ , then u is not a parent of v in  $T_j$ ,  $j \neq i$ .



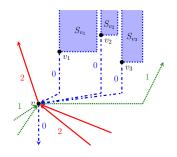
If u is parent of v in  $T_i$ , then u is before v in counterclockwise preordering of  $T_{i-1}$  and after v in counterclockwise preordering of  $T_{i+1}$ .

### Edges direction

#### Edges direction

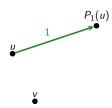
For each inner node u:

- $P_0(u)$  is left and below u.
- $P_1(u)$  is right and above u.
- $P_2(u)$  is left and above u.



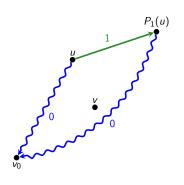
- ullet South-East : edges from children in  $T_2$
- South : edge toward  $P_0(v)$
- ullet South-West : edges from children in  $\mathcal{T}_1$
- North-West : edge toward  $P_2(v)$
- ullet North-East : edges from children in  $T_0$
- East : edge toward  $P_1(v)$

Every node v with  $x(u) < x(v) < x(P_1(u))$  has y(v) < y(u) if v is not a descendant of u in  $T_0$ .



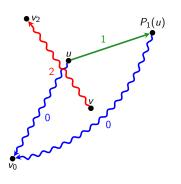
v: between u and  $P_1(u)$ .

Every node v with  $x(u) < x(v) < x(P_1(u))$  has y(v) < y(u) if v is not a descendant of u in  $T_0$ .



v: between u and  $P_1(u)$ .  $\rightarrow v$  in area  $(v_0, u)$ ,  $(u, P_1(u))$ ,  $(P_1(u), v_0)$ .

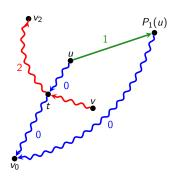
Every node v with  $x(u) < x(v) < x(P_1(u))$  has y(v) < y(u) if v is not a descendant of u in  $T_0$ .



v: between u and  $P_1(u)$ .  $\rightarrow v$  in area  $(v_0, u)$ ,  $(u, P_1(u))$ ,  $(P_1(u), v_0)$ .

Path  $v \rightarrow v_2$  has to "leave" the area!

Every node v with  $x(u) < x(v) < x(P_1(u))$  has y(v) < y(u) if v is not a descendant of u in  $T_0$ .

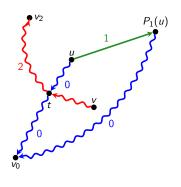


v: between u and  $P_1(u)$ .  $\rightarrow v$  in area  $(v_0, u)$ ,  $(u, P_1(u))$ ,  $(P_1(u), v_0)$ .

Path  $v \rightarrow v_2$  has to "leave" the area! Intersection t on path  $(v_0, u)$ .

Paths  $v \to t$  and  $u \to t$ .

Every node v with  $x(u) < x(v) < x(P_1(u))$  has y(v) < y(u) if v is not a descendant of u in  $T_0$ .



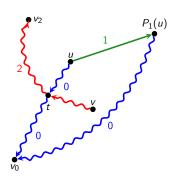
v: between u and  $P_1(u)$ .  $\rightarrow v$  in area  $(v_0, u)$ ,  $(u, P_1(u))$ ,  $(P_1(u), v_0)$ .

Path  $v \rightarrow v_2$  has to "leave" the area! Intersection t on path  $(v_0, u)$ .

Paths  $v \rightarrow t$  and  $u \rightarrow t$ .

 $\rightarrow$  path from v to u is going upwards = y(v) < y(u).

Every node v with  $x(u) < x(v) < x(P_1(u))$  has y(v) < y(u) if v is not a descendant of u in  $T_0$ .



v: between u and  $P_1(u)$ .  $\rightarrow v$  in area  $(v_0, u)$ ,  $(u, P_1(u))$ ,  $(P_1(u), v_0)$ .

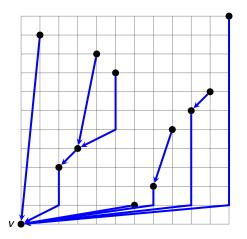
Path  $v \rightarrow v_2$  has to "leave" the area! Intersection t on path  $(v_0, u)$ .

Paths  $v \rightarrow t$  and  $u \rightarrow t$ .

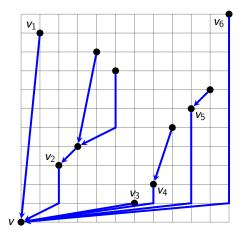
 $\rightarrow$  path from v to u is going upwards = y(v) < y(u).

Every node v with  $x(P_2(u)) < x(v) < x(u)$  has y(v) < y(u) if v is not a descendant of  $P_2(u)$  in  $T_0$ .

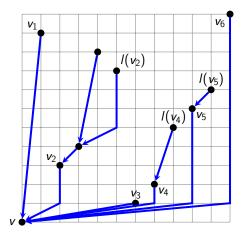
The edges of  $T_0$  do not cross each other.



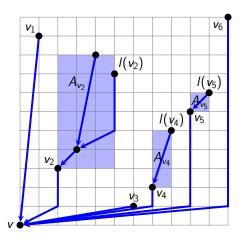
The edges of  $T_0$  do not cross each other.



The edges of  $T_0$  do not cross each other.

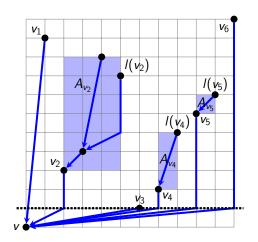


The edges of  $T_0$  do not cross each other.



The subtrees of children "live" in different areas of width  $(x(I(v_i)) - x(v_i))$ .

The edges of  $T_0$  do not cross each other.



The subtrees of children "live" in different areas of width  $(x(I(v_i)) - x(v_i))$ .

The edges to the children can not cross each other.

The edges of  $T_1$  do not cross each other.

Subtrees live in different areas (by construction). The bends : y-decreasing (by construction); x-increasing :

The edges of  $T_1$  do not cross each other.

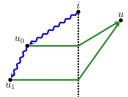
Subtrees live in different areas (by construction). The bends : y-decreasing (by construction); x-increasing :

 $u_i$  descendant of  $u_{i+1}$  in  $T_0$ 

The edges of  $T_1$  do not cross each other.

Subtrees live in different areas (by construction). The bends : y-decreasing (by construction); x-increasing :

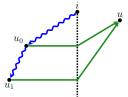
 $u_i$  descendant of  $u_{i+1}$  in  $T_0$ 



The edges of  $T_1$  do not cross each other.

Subtrees live in different areas (by construction). The bends : y-decreasing (by construction); x-increasing :

 $u_i$  descendant of  $u_{i+1}$  in  $T_0$ 

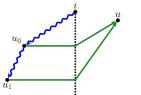


The last descendant of  $u_{i+1}$  is on the right to the one of  $u_i$  in  $T_0$ .

The edges of  $T_1$  do not cross each other.

Subtrees live in different areas (by construction). The bends : y-decreasing (by construction); x-increasing :

 $u_i$  descendant of  $u_{i+1}$  in  $T_0$ 



The last descendant of  $u_{i+1}$  is on the right to the one of  $u_i$  in  $T_0$ .

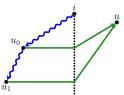
 $u_i$  not descendant of  $u_{i+1}$  in  $T_0$ 

$$x(u_i) > x(u_{i+1})$$

The edges of  $T_1$  do not cross each other.

Subtrees live in different areas (by construction). The bends : y-decreasing (by construction); x-increasing :

 $u_i$  descendant of  $u_{i+1}$  in  $T_0$ 



The last descendant of  $u_{i+1}$  is on the right to the one of  $u_i$  in  $T_0$ .

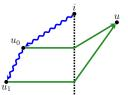
 $u_i$  not descendant of  $u_{i+1}$  in  $T_0$ 

$$x(u_i) > x(u_{i+1})$$

The edges of  $T_1$  do not cross each other.

Subtrees live in different areas (by construction). The bends: y-decreasing (by construction); x-increasing:

 $u_i$  descendant of  $u_{i+1}$  in  $T_0$ 



The last descendant of  $u_{i+1}$ is on the right to the one of  $u_i$  in  $T_0$ .

 $u_i$  not descendant of  $u_{i+1}$  in  $T_0$ 

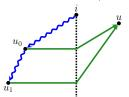
$$x(u_i) > x(u_{i+1})$$

 $u_i$  should be below the edge  $(u_{i+1}, u)$ 

The edges of  $T_1$  do not cross each other.

Subtrees live in different areas (by construction). The bends : y-decreasing (by construction); x-increasing :

 $u_i$  descendant of  $u_{i+1}$  in  $T_0$ 



The last descendant of  $u_{i+1}$  is on the right to the one of  $u_i$  in  $T_0$ .

 $u_i$  not descendant of  $u_{i+1}$  in  $T_0$ 

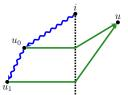
$$x(u_i) > x(u_{i+1}) \qquad x(u_i) < x(u_{i+1})$$

 $u_i$  should be below the edge  $(u_{i+1}, u)$ 

The edges of  $T_1$  do not cross each other.

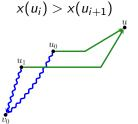
Subtrees live in different areas (by construction). The bends : y-decreasing (by construction); x-increasing :

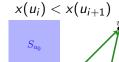
 $u_i$  descendant of  $u_{i+1}$  in  $T_0$ 



The last descendant of  $u_{i+1}$  is on the right to the one of  $u_i$  in  $T_0$ .

 $u_i$  not descendant of  $u_{i+1}$  in  $T_0$ 



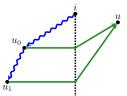


 $u_i$  should be below the edge  $(u_{i+1}, u)$ 

The edges of  $T_1$  do not cross each other.

Subtrees live in different areas (by construction). The bends : y-decreasing (by construction); x-increasing :

 $u_i$  descendant of  $u_{i+1}$  in  $T_0$ 

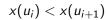


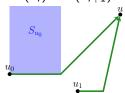
The last descendant of  $u_{i+1}$  is on the right to the one of  $u_i$  in  $T_0$ .

 $u_i$  not descendant of  $u_{i+1}$  in  $T_0$ 

 $x(u_i) > x(u_{i+1})$ 

 $u_i$  should be below the edge  $(u_{i+1}, u)$ 





Descendants of  $u_i$  are between  $x(u_i)$  and  $x(u_{i+1})$ .

#### Conclusion

#### Open questions:

- Reduce the number of bends necessary to draw a given planar graph?
- Caracterization of planar graphs for which a straight-lines rook-drawing is not possible / is possible
- What is the minimum grid size requested to draw a straight-lines rook-drawing?

Thank you for your attention!